## Southwest Michigan BEHAVIORAL HEALTH

#### **Substance Use Disorder Oversight Policy Board (SUDOPB)**

Four Points by Sheraton, 3600 E. Cork St. Kalamazoo, MI 49001 Monday, September 18, 2023 3:00-5:30

Draft: 9/11/23

- Welcome and Introductions (Randall Hazelbaker)
- 2. SWMBH 10th Anniversary Celebration (B. Casemore)
- 3. Agenda Review and Adoption (Randall Hazelbaker) (d) pg.1
- **Public Act 2 Dollars** 
  - SWMBH Fiscal Year 2024 PA2 Budget Summary (G. Guidry) (d) pg.2
  - b) Board Questions and Answers
  - c) Public Comment
- **Board Actions** 
  - 2024 PA2 Budget Approval
  - b) Kalamazoo 8th District Court Budget Amendment (d) pg.29
- Consent Agenda (Randall Hazelbaker)
  - July 18, 2023 Meeting Minutes (d) pg.37
- **Board Education**
- Fiscal Year 2023 YTD Financials (G. Guidry) (d) pg.40
- b) PA2 Utilization Fiscal Year 23 YTD (G. Guidry) (d) pg.41
- International Overdose Awareness Day Update (A. Malta) c)
- SWMBH SUD Three Year Strategic Plan (J. Smith) (emailed separately) d)
- e) Michigan Marijuana Policy and Tax (d) pg.43
- Region 4 State Opioid Response 3 Site Visit Letter (J. Smith) (d) pg.55
- **Communication and Counsel** 
  - a) Legislative and Policy Updates (B. Casemore)
  - b) Intergovernmental Contract Status (B. Casemore)
  - SUDOPB Attendance (d) pg.57
- **Public Comment**
- 10. Adjourn

### SOUTHWEST MICHIGAN BEHAVIORAL HEALTH ALCOHOL TAX PLAN - FY24

|   | Approved<br>Budget<br>FY 23<br>Oct - Sep | Projected<br>Revenue/Expense<br>FY 23<br>Oct - Sep | Proposed<br>Budget<br>FY 24<br>Oct-Sep | Inc/(Dec)<br>over approved<br>FY 24<br>Budget |
|---|--|--|--|---|
| Revenue:                                    | _  | _  | _                                      | _   |
| Prior Year(s) Carryover                     | 5,086,268                                | 5,260,019  | 5,506,448                              | 420,180                                       |
| PA2 Revenue                                 | 1,844,728                                | 1,844,728  | 2,110,931                              | 266,203                                       |
| Total Revenue                               | 6,930,996                                | 7,104,747  | 7,617,379                              | 686,383                                       |
| Expenses:<br>RESIDENTIAL TREATMENT SERVICES | 135,106                                  | 112,904  | 135,106                                | -   |
| OUTPATIENT TREATMENT SERVICES               | 1,888,264                                | 1,295,482  | 2,294,634                              | 406,370                                       |
| PREVENTION SERVICES                         | 196,097                                  | 189,912  | 156,000                                | (40,097)                                      |
| Total Expenses                              | 2,219,467                                | 1,598,299  | 2,585,740                              | 366,272                                       |
| Total Carryover                             | 4,711,529                                | 5,506,448  | 5,031,639                              | 320,111                                       |

## SOUTHWEST MICHIGAN BEHAVIORAL HEALTH ALCOHOL TAX PLAN - FY24

|   | Approved<br>Budget<br>FY 22<br>Oct - Sep | Approved<br>Budget<br>FY 23<br>Oct - Sep | Amended<br>Budget<br>FY 23<br>Oct - Sep | Proposed<br>Budget<br>FY24<br>Oct-Sep | Inc/(Dec)<br>over approved<br>FY 24<br>Budget |
|---|--|--|---|---------------------------------------|---|
| Barry   |  |  |   |                                       |   |
| OUTPATIENT TREATMENT SERVICES PREVENTION SERVICES | 76,880<br>-                              | 61,260<br>-                              | 61,260<br>-                             | 481,596<br>-                          | 420,336                                       |
| Total   | 76,880                                   | 61,260                                   | 61,260                                  | 481,596                               | 420,336                                       |
| Berrien   |  |  |   |                                       |   |
| OUTPATIENT TREATMENT SERVICES                     | 327,529                                  | 323,420                                  | 323,420                                 | 341,642                               | 18,222  |
| PREVENTION SERVICES                               | 100,000                                  | 100,000                                  | 100,000                                 | 100,000                               | -   |
| Total   | 427,529                                  | 423,420                                  | 423,420                                 | 441,642                               | 18,222  |
| Branch  |  |  |   |                                       |   |
| OUTPATIENT TREATMENT SERVICES                     | 80,190                                   | 18,000                                   | 18,000                                  | 25,000                                | 7,000   |
| PREVENTION SERVICES                               | -  | -  | -                                       | -                                     | -   |
| Total   | 80,190                                   | 18,000                                   | 18,000                                  | 25,000                                | 7,000   |
| Calhoun   |  |  |   |                                       |   |
| OUTPATIENT TREATMENT SERVICES                     | 517,860                                  | 518,619                                  | 623,605                                 | 491,535                               | (132,069)                                     |
| PREVENTION SERVICES                               | 96,795                                   | 40,097                                   | 40,097                                  | -                                     | (40,097)                                      |
| Total   | 614,655                                  | 558,716                                  | 663,702                                 | 491,535                               | (172,167)                                     |
| Cass  |  |  |   |                                       |   |
| OUTPATIENT TREATMENT SERVICES                     | 82,500                                   | 93,940                                   | 93,940                                  | 93,940                                | =   |
| PREVENTION SERVICES                               | -  | -  | -                                       | -                                     | -   |
| Total   | 82,500                                   | 93,940                                   | 93,940                                  | 93,940                                | -   |
| Kalamazoo   |  |  |   |                                       |   |
| RESIDENTIAL TREATMENT SERVICES                    | 111,627                                  | 107,781                                  | 107,781                                 | 107,781                               | -   |
| OUTPATIENT TREATMENT SERVICES                     | 527,549                                  | 543,353                                  | 543,353                                 | 609,382                               | 66,029  |
| PREVENTION SERVICES                               | 56,000                                   | 56,000                                   | 56,000                                  | 56,000                                | -   |
| Total   | 695,176                                  | 707,134                                  | 707,134                                 | 773,163                               | 66,029  |
| St Joseph   |  |  |   |                                       |   |
| RESIDENTIAL TREATMENT SERVICES                    | 21,000                                   | 27,325                                   | 27,325                                  | 27,325                                | -   |
| OUTPATIENT TREATMENT SERVICES PREVENTION SERVICES | 62,040                                   | 72,940                                   | 72,940                                  | 79,400                                | 6,460   |
| Total   | 83,040                                   | 100,265                                  | 100,265                                 | 106,725                               | 6,460   |
| Van Buren   |  |  |   |                                       |   |
| OUTPATIENT TREATMENT SERVICES PREVENTION SERVICES | 145,000                                  | 151,746                                  | 151,746                                 | 172,138                               | 20,392  |
| Total   | 145,000                                  | 151,746                                  | 151,746                                 | 172,138                               | 20,392  |
| ana a   |  |  |   |                                       |   |
| All Counties RESIDENTIAL TREATMENT SERVICES       | 132,627                                  | 135,106                                  | 135,106                                 | 135,106                               | -   |
| OUTPATIENT TREATMENT SERVICES                     | 1,819,548                                | 1,783,278                                | 1,888,264                               | 2,294,634                             | 406,370                                       |
| PREVENTION SERVICES                               | 252,795                                  | 196,097                                  | 196,097                                 | 156,000                               | (40,097)                                      |
|   | 2,204,970                                | 2,114,481                                | 2,219,467                               | 2,585,740                             | 366,272                                       |

#### SOUTHWEST MICHIGAN BEHAVIORAL HEALTH BARRY COUNTY ALCOHOL TAX PLAN - FY24

|  | Approved<br>Budget<br>FY23<br>Oct - Sep | Projected<br>Revenue/Expense<br>FY 23<br>Oct - May | Proposed<br>Budget<br>FY24<br>Oct - Sep | Estimate<br>FY25<br>Oct - Sep | Estimate<br>FY26<br>Oct - Sep | Estimate<br>FY27<br>Oct - Sep |
|--|---|--|---|-------------------------------|-------------------------------|-------------------------------|
| Revenue:                                   |   |  |   |                               |                               |                               |
| Prior Year(s) Carryover                    | 621,148                                 | 631,178  | 706,645                                 | 324,368                       | 366,826                       | 409,284                       |
| PA2 Revenue                                | 75,467                                  | 75,467   | 99,318                                  | 99,318                        | 99,318                        | 99,318                        |
| Total Revenue                              | 696,615                                 | 706,645  | 805,964                                 | 423,686                       | 466,144                       | 508,603                       |
| Expenses:<br>OUTPATIENT TREATMENT SERVICES |   |  |   |                               |                               |                               |
| Barry County Community Mental Health A     | 61,260                                  | -  | 56,860                                  | 56,860                        | 56,860                        | 56,860                        |
| Barry County - Adult Specialties Court     | -                                       | -  | 424,736                                 | -                             | -                             | -                             |
| Total Expenses                             | 61,260                                  | -  | 481,596                                 | 56,860                        | 56,860                        | 56,860                        |
| Total Carryover                            | 635,355                                 | 706,645  | 324,368                                 | 366,826                       | 409,284                       | 451,743                       |

#### Note(s)

Barry County Adult Specialty Court is requesting a one time PA2 allocation for fiscal year 2024.

The specialty court has applied for grants, that will supplement or replace the PA2 funding request upon approval.

#### SOUTHWEST MICHIGAN BEHAVIORAL HEALTH BERRIEN COUNTY ALCOHOL TAX PLAN - FY24

|  | Approved<br>Budget<br>FY23<br>Oct - Sep | Projected<br>Revenue/Expense<br>FY 23<br>Oct - May | Proposed<br>Budget<br>FY24<br>Oct - Sep | Estimate<br>FY25<br>Oct - Sep | Estimate<br>FY26<br>Oct - Sep | Estimate<br>FY27<br>Oct - Sep |
|--|---|--|---|-------------------------------|-------------------------------|-------------------------------|
| Revenue:   | •                                       | •  | •                                       | •                             | •                             | •                             |
| Prior Year(s) Carryover                            | 701,517                                 | 617,996  | 658,823                                 | 634,457                       | 610,091                       | 585,726                       |
| PA2 Revenue  | 368,091                                 | 368,091  | 417,276                                 | 417,276                       | 417,276                       | 417,276                       |
| Total Revenue                                      | 1,069,608                               | 986,087  | 1,076,099                               | 1,051,733                     | 1,027,368                     | 1,003,002                     |
| Expenses: OUTPATIENT TREATMENT SERVICES            |   |  |   |                               |                               |                               |
| Abundant Life - Healthy Start                      | 73,450                                  | 73,450   | 73,500                                  | 73,500                        | 73,500                        | 73,500                        |
| Berrien MHA - Riverwood Jail Based Drug Assessmen  | 18,058                                  | 954  | 18,036                                  | 18,036                        | 18,036                        | 18,036                        |
| Berrien County - DTC                               | 15,000                                  | -  | 23,225                                  | 23,225                        | 23,225                        | 23,225                        |
| Berrien County - Trial courts (Intake Coordinator) | 52,757                                  | 45,863   | 54,540                                  | 54,540                        | 54,540                        | 54,540                        |
| CHC - Niles Family & Friends                       | 6,545                                   | -  | 6,545                                   | 6,545                         | 6,545                         | 6,545                         |
| CHC - Jail   | 36,421                                  | 12,236   | 36,421                                  | 36,421                        | 36,421                        | 36,421                        |
| CHC - Wellness Grp                                 | 11,220                                  | 814  | 11,220                                  | 11,220                        | 11,220                        | 11,220                        |
| CHC - Star of Hope Recovery House                  | 30,000                                  | 30,000   | 30,000                                  | 30,000                        | 30,000                        | 30,000                        |
| Sacred Heart                                       | 79,969                                  | 63,945   | 88,155                                  | 88,155                        | 88,155                        | 88,155                        |
| PREVENTION SERVICES                                | 100,000                                 | 100,001  | 100,000                                 | 100,000                       | 100,000                       | 100,000                       |
| Total Expenses                                     | 423,420                                 | 327,264  | 441,642                                 | 441,642                       | 441,642                       | 441,642                       |
| Total Carryover                                    | 646,188                                 | 658,823  | 634,457                                 | 610,091                       | 585,726                       | 561,360                       |

#### SOUTHWEST MICHIGAN BEHAVIORAL HEALTH BRANCH COUNTY ALCOHOL TAX PLAN - FY24

|  | Approved Budget FY23 Oct - Sep | Projected<br>Revenue/Expense<br>FY 23<br>Oct - May | Proposed<br>Budget<br>FY24<br>Oct - Sep | Estimate<br>FY25<br>Oct - Sep | Estimate<br>FY26<br>Oct - Sep | Estimate<br>FY27<br>Oct - Sep |
|--|--------------------------------|--|---|-------------------------------|-------------------------------|-------------------------------|
| Revenue:   |                                |  |   |                               |                               |                               |
| Prior Year(s) Carryover                                      | 475,984                        | 471,324  | 521,793                                 | 573,753                       | 625,713                       | 677,673                       |
| PA2 Revenue  | 64,983                         | 64,983   | 76,960                                  | 76,960                        | 76,960                        | 76,960                        |
| Total Revenue  | 540,967                        | 536,306  | 598,753                                 | 650,713                       | 702,673                       | 754,633                       |
| Expenses: OUTPATIENT TREATMENT SERVICES Outpatient Treatment | 18,000                         | 14,513   | 25,000                                  | 25,000                        | 25,000                        | 25,000                        |
| Total Expenses   | 18,000                         | 14,513   | 25,000                                  | 25,000                        | 25,000                        | 25,000                        |
| Total Carryover  | 522,967                        | 521,793  | 573,753                                 | 625,713                       | 677,673                       | 729,633                       |

## SOUTHWEST MICHIGAN BEHAVIORAL HEALTH CALHOUN COUNTY ALCOHOL TAX PLAN - FY24

|  | Approved<br>Budget | Projected<br>Revenue/Expense | Proposed<br>Budget | Estimate  | Estimate  | Estimate  |
|--|--------------------|------------------------------|--------------------|-----------|-----------|-----------|
|  | FY23               | FY 23                        | FY24               | FY25      | FY26      | FY27      |
|  | Oct - Sep          | Oct - May                    | Oct - Sep          | Oct - Sep | Oct - Sep | Oct - Sep |
| Revenue:   |                    |                              |                    |           |           |           |
| Prior Year(s) Carryover                          | 468,739            | 430,067                      | 238,399            | 127,252   | 16,105    | (95,042)  |
| PA2 Revenue                                      | 336,071            | 336,071                      | 380,388            | 380,388   | 380,388   | 380,388   |
| Total Revenue                                    | 804,810            | 766,137                      | 618,788            | 507,641   | 396,493   | 285,346   |
| Expense:   |                    |                              |                    |           |           |           |
| OUTPATIENT TREATMENT SERVICES                    |                    |                              |                    |           |           |           |
| 10th Dist Drug Sobriety Court                    | 182,016            | 168,361                      | 174,535            | 174,535   | 174,535   | 174,535   |
| 10th Dist Veteran's Court                        | 6,975              | 6,975                        | 7,000              | 7,000     | 7,000     | 7,000     |
| 37th Circuit Drug Treatment Court                | 327,519            | 237,939                      | 220,000            | 220,000   | 220,000   | 220,000   |
| Haven of Rest                                    | 37,095             | 37,095                       | 40,000             | 40,000    | 40,000    | 40,000    |
| MRS  | 25,000             | 25,000                       | 25,000             | 25,000    | 25,000    | 25,000    |
| Summit Pointe - SMART Recovery - Jail            | 20,000             | -                            | -                  | -         | -         | -         |
| Calhoun County Youth Center                      | 25,000             | 18,456                       | 25,000             | 25,000    | 25,000    | 25,000    |
| PREVENTION SERVICES                              |                    |                              |                    |           |           |           |
| Substance Abuse Council                          | 29,310             | 24,438                       | -                  | -         | -         | -         |
| Substance Abuse Prevention Services              | 10,788             | 9,474                        | -                  | -         | -         | -         |
| Total Expenses                                   | 663,702            | 527,738                      | 491,535            | 491,535   | 491,535   | 491,535   |
| Total Carryover                                  | 141,108            | 238,399                      | 127,252            | 16,105    | (95,042)  | (206,189) |
| Note(s)  |                    |                              |                    |           |           |           |
| PREVENTION SERVICES                              |                    |                              |                    |           |           |           |
| Substance Abuse Council                          | 250,630            | 250,630                      | 250,630            | 250,630   | 250,630   | 250,630   |
| Substance Abuse Prevention Services              | 175,166            | 175,166                      | 175,166            | 175,166   | 175,166   | 175,166   |
| Total Expenses                                   | 425,796            | 425,796                      | 425,796            | 425,796   | 425,796   | 425,796   |
| Dravantian compiese and funded through block and |                    |                              |                    |           |           |           |

Prevention services are funded through block grant

#### Notes:

The PA2 fund balance plan will be reviewed annually.

Calhoun County plans to appropriate additional PA2 to the fund balance for fiscal year 24 as needed. In the absence of Calhoun County's designation of future general fund appropriations to PA2 programs, Calhoun County's PA2 expenditures will be reviewed/reduced to align with actual PA2 revenue allocation.

### SOUTHWEST MICHIGAN BEHAVIORAL HEALTH CASS COUNTY ALCOHOL TAX PLAN - FY24

|  | Approved Budget FY23 Oct - Sep | Projected Revenue/Expense FY 23 Oct - May | Proposed Budget FY24 Oct - Sep | Estimate<br>FY25<br>Oct - Sep | Estimate<br>FY26<br>Oct - Sep | Estimate<br>FY27<br>Oct - Sep |
|--|--------------------------------|---|--------------------------------|-------------------------------|-------------------------------|-------------------------------|
| Revenue:                               | ост- эср                       | Oct - May                                 | ост- эср                       | ост- эср                      | ост- эср                      | ост- эср                      |
| Prior Year(s) Carryover                | 546,218                        | 490,131                                   | 546,218                        | 537,104                       | 527,990                       | 518,876                       |
| PA2 Revenue                            | 75,305                         | 75,305                                    | 84,826                         | 84,826                        | 84,826                        | 84,826                        |
| <b>Total Revenue</b>                   | 621,523                        | 565,436                                   | 631,044                        | 621,930                       | 612,816                       | 603,702                       |
| Expense: OUTPATIENT TREATMENT SERVICES |                                |   |                                |                               |                               |                               |
| Outpatient Treatment Services          | 82,500                         | 14,178                                    | 82,500                         | 82,500                        | 82,500                        | 82,500                        |
| Family Education Group                 | 11,440                         | 5,040                                     | 11,440                         | 11,440                        | 11,440                        | 11,440                        |
| Total Expenses                         | 93,940                         | 19,218                                    | 93,940                         | 93,940                        | 93,940                        | 93,940                        |
| Total Carryover                        | 527,583                        | 546,218                                   | 537,104                        | 527,990                       | 518,876                       | 509,762                       |

## SOUTHWEST MICHIGAN BEHAVIORAL HEALTH KALAMAZOO COUNTY ALCOHOL TAX PLAN - FY24

|   | Approved Budget FY23 Oct - Sep | Projected<br>Rev/Exp<br>FY 23<br>Oct - May | Proposed<br>Budget<br>FY24<br>Oct - Sep | Estimate<br>FY25<br>Oct - Sep | Estimate<br>FY26<br>Oct - Sep | Estimate<br>FY27<br>Oct - Sep |
|---|--------------------------------|--|---|-------------------------------|-------------------------------|-------------------------------|
| Revenue:                                  | <b>-</b>                       |  |   |                               |                               | <b>-</b>                      |
| Prior Year(s) Carryover                   | 1,929,396                      | 1,911,350                                  | 2,018,754                               | 2,002,651                     | 1,986,548                     | 1,986,946                     |
| PA2 Revenue                               | 665,057                        | 665,057                                    | 757,060                                 | 757,060                       | 757,060                       | 757,060                       |
| Total Revenue                             | 2,594,453                      | 2,576,407                                  | 2,775,815                               | 2,759,712                     | 2,743,609                     | 2,744,006                     |
| Expenses:                                 |                                |  |   |                               |                               |                               |
| RESIDENTIAL TREATMENT SERVICES            |                                |  |   |                               |                               |                               |
| CHC - New Beginnings                      | 47,627                         | 45,014                                     | 47,627                                  | 47,627                        | 47,627                        | 47,627                        |
| CHC - Bethany House                       | 26,154                         | 26,154                                     | 26,154                                  | 26,154                        | 26,154                        | 26,154                        |
| CHC - Healing House                       | -                              | -  | · -                                     | -                             | -                             | -                             |
| ISK - Oakland Drive Shelter               | 34,000                         | 22,667                                     | 34,000                                  | 34,000                        | 34,000                        | 34,000                        |
| OUTPATIENT TREATMENT SERVICES             |                                |  |   |                               |                               |                               |
| 8th District Sobriety Court               | 27,390                         | 10,099                                     | 29,590                                  | 29,590                        | 29,590                        | 29,590                        |
| 8th District Probation Court              | 13,090                         | 10,890                                     | 14,850                                  | 14,850                        | 14,850                        | 14,850                        |
| 8th District Mental Health Recovery Court | 7,700                          | 3,939                                      | 4,950                                   | 4,950                         | 4,950                         | 4,950                         |
| 9th Circuit Drug Court                    | 60,000                         | 60,000                                     | 80,000                                  | 80,000                        | 80,000                        | 80,000                        |
| CHC - Adolescent Services                 | 21,876                         | 21,876                                     | 21,876                                  | 21,876                        | 21,876                        | 21,876                        |
| KCHCS Healthy Babies                      | 87,000                         | 79,197                                     | 87,000                                  | 87,000                        | 87,000                        | 87,000                        |
| ISK - EMH                                 | 56,400                         | 56,400                                     | 56,400                                  | 56,400                        | 56,400                        | 56,400                        |
| ISK - FUSE                                | 25,000                         | 22,500                                     | 25,000                                  | 25,000                        | 25,000                        | 25,000                        |
| ISK - MH Court                            | 65,000                         | 65,000                                     | 65,000                                  | 65,000                        | 65,000                        | 65,000                        |
| ISK - IDDT Transporation                  | 13,750                         | 2,310                                      | 16,500                                  | 16,500                        | -                             | -                             |
| MRS                                       | 17,250                         | 17,250                                     | 17,250                                  | 17,250                        | 17,250                        | 17,250                        |
| Recovery Institute - Recovery Coach       | 60,623                         | 50,734                                     | 102,692                                 | 102,692                       | 102,692                       | 102,692                       |
| WMU - Jail Groups                         | 80,651                         | -  | 80,651                                  | 80,651                        | 80,651                        | 80,651                        |
| WMU - BHS Text Messaging                  | 7,623                          | 7,623                                      | 7,623                                   | 7,623                         | 7,623                         | 7,623                         |
| PREVENTION SERVICES                       |                                |  |   |                               |                               |                               |
| Gryphon Gatekeeper - Suicide Prevention   | 20,000                         | 20,000                                     | 20,000                                  | 20,000                        | 20,000                        | 20,000                        |
| Gryphon Helpline/Crisis Response          | 36,000                         | 36,000                                     | 36,000                                  | 36,000                        | 36,000                        | 36,000                        |
| Total Expenses                            | 707,134                        | 557,652                                    | 773,163                                 | 773,163                       | 756,663                       | 756,663                       |
| Total Carryover                           | 1,887,318                      | 2,018,754                                  | 2,002,651                               | 1,986,548                     | 1,986,946                     | 1,987,343                     |

#### SOUTHWEST MICHIGAN BEHAVIORAL HEALTH ST. JOSEPH COUNTY ALCOHOL TAX PLAN - FY24

|                                    | Approved<br>Budget<br>FY23 | Projected<br>Revenue/Expense<br>FY 23 | Proposed<br>Budget<br>FY24 | Estimate<br>FY25 | Estimate<br>FY26 | Estimate<br>FY27 |
|------------------------------------|----------------------------|---------------------------------------|----------------------------|------------------|------------------|------------------|
|                                    | Oct - Sep                  | Oct - May                             | Oct - Sep                  | Oct - Sep        | Oct - Sep        | Oct - Sep        |
| Revenue:                           |                            |                                       |                            |                  |                  |                  |
| Prior Year(s) Carryover            | 352,242                    | 328,667                               | 359,364                    | 373,780          | 388,197          | 402,613          |
| PA2 Revenue                        | 106,590                    | 106,590                               | 121,142                    | 121,142          | 121,142          | 121,142          |
| Total Revenue                      | 458,832                    | 435,257                               | 480,505                    | 494,922          | 509,338          | 523,755          |
| Expenses:                          |                            |                                       |                            |                  |                  |                  |
| RESIDENTIAL TREATMENT SERVICES     |                            |                                       |                            |                  |                  |                  |
| Hope House                         | 27,325                     | 19,069                                | 27,325                     | 27,325           | 27,325           | 27,325           |
| OUTPATIENT TREATMENT SERVICES      |                            |                                       |                            |                  |                  |                  |
| 3B District - Sobriety Courts      | 3,200                      | 3,200                                 | 5,000                      | 5,000            | 5,000            | 5,000            |
| 3B District - Drug/Alcohol Testing | 26,540                     | 19,112                                | 31,200                     | 31,200           | 31,200           | 31,200           |
| CMH Drug Testing                   | 43,200                     | 34,511                                | 43,200                     | 43,200           | 43,200           | 43,200           |
| Total Expenses                     | 100,265                    | 75,893                                | 106,725                    | 106,725          | 106,725          | 106,725          |
| Total Carryover                    | 358,567                    | 359,364                               | 373,780                    | 388,197          | 402,613          | 417,030          |

# SOUTHWEST MICHIGAN BEHAVIORAL HEALTH VAN BUREN COUNTY ALCOHOL TAX PLAN - FY24

|                               | Approved Budget FY23 Oct - Sep | Projected<br>Revenue/Expense<br>FY 23<br>Oct - May | Proposed<br>Budget<br>FY24<br>Oct - Sep | Estimate<br>FY25<br>Oct - Sep | Estimate<br>FY26<br>Oct - Sep | Estimate<br>FY27<br>Oct - Sep |
|-------------------------------|--------------------------------|--|---|-------------------------------|-------------------------------|-------------------------------|
| Revenue:                      | -                              | -  | -                                       | -                             | -                             | -                             |
| Prior Year(s) Carryover       | 456,451                        | 379,308  | 456,451                                 | 458,272                       | 460,094                       | 461,915                       |
| PA2 Revenue                   | 153,165                        | 153,165  | 173,960                                 | 173,960                       | 173,960                       | 173,960                       |
| Total Revenue                 | 609,615                        | 532,472  | 630,410                                 | 632,232                       | 634,053                       | 635,875                       |
| Expenses:                     |                                |  |   |                               |                               |                               |
| OUTPATIENT TREATMENT SERVICES |                                |  |   |                               |                               |                               |
| Van Buren CMHA                | 106,746                        | 45,990   | 107,373                                 | 107,373                       | 107,373                       | 107,373                       |
| Van Buren Circuit Court       | 45,000                         | 30,032   | 64,765                                  | 64,765                        | 64,765                        | 64,765                        |
| Total Expenses                | 151,746                        | 76,022   | 172,138                                 | 172,138                       | 172,138                       | 172,138                       |
| Total Carryover               | 457,869                        | 456,451  | 458,272                                 | 460,094                       | 461,915                       | 463,737                       |

#### Barry County FY24 - Summary of PA2 Proposals

|  | Barry County FY 2024 Proposals  |   |    |              |  |  |  |  |
|--|---------------------------------|---|----|--------------|--|--|--|--|
| Agency                                 | Program/Service                 | Description   | Αı | Amount       |  |  |  |  |
| Barry<br>County<br>CMHSAS              | Outpatient Services<br>Services | PA2 funding to provide co-pay, deductible, and insurance assistance to clients who are experiencing financial barriers to treatment services. Funding is also used to provide gender specific group treatment in the jail.  | \$ | 56,860.00    |  |  |  |  |
| Barry<br>County<br>Specialty<br>Courts | Adult Specialty<br>Courts       | Funding for Adult Spectialy Courts (ASC) that includes Drug Court, Sobriety Court, and Swift and Sure Sanction Program. Funding will be used for costs of drug testing, treatment services, and staffing of a Recovery Coach. Treatment services include group that utilize moral reconation therapy, relapse prevention, and seeking saftey. | \$ | 424,736.00   |  |  |  |  |
|  |                                 | Estimated PA2 Revenue   | \$ | 99,318.00    |  |  |  |  |
|  |                                 | Proposed PA2 Expenses   | \$ | 481,596.00   |  |  |  |  |
|  |                                 | Difference (Carryforward Impact)  | \$ | (382,278.00) |  |  |  |  |

### Berrien County FY24 - Summary of PA2 Proposals

|                               |                    | Berrien County FY2024 Proposals  |        |            |
|-------------------------------|--------------------|--|--------|------------|
| Agency                        | Program/Service    | Description  | Amount |            |
| Abundant Life                 | Jail               | This program provides gender based Substance Use Disorder programming to incarcerated women and men in the Berrien County Jail. The program aims to reduce substance use and improve functioning of participants during incarceration and post-release. Programming is focused on SUD education, community based resources, recovery coaching and post-release assistance.   | \$     | 73,500.00  |
| Berrien County<br>Health Dept | Prevention         | Local match dollars required for prevention services   | \$     | 100,000.00 |
| Berrien County<br>Trial Court | Treatment Court    | Drug and alcohol testing is a critical component of Drug Treatment Court and Menthal Health Court operations. Participants are better able to maintain their sobriety knowing that they will be subject to frequent, random and observed testing over the course of their involvement with DTC (15-24 months) or MHC (12-24 months). Expenses associated with testing represents a significant barrier to the continued operation of the programs when other funding does not cover all the costs, and/or there are increases in test administration, confirmation and supplies expenses, as is expected for 2024. Additional request for FY24 inlcude the use of recovery coaches to help support participants. | \$     | 23,225.00  |
| Berrien County<br>Trial Court | Intake Coordinator | A comprehensive biopsychosocial assessment will be performed on all individuals needing substance use disorder treatment, prior to sentencing. This type of comprehensive assessment will assist in making better treatment recommendations to avoid the need for a duplicative assessment to be performed and charged to an individual prior to beginning treatment.  | \$     | 54,540.26  |
| Community Healing<br>Center   |                    | Friends and Family is a peer-led group that allows recoverees and their families to learn about the disease of addiction. This two-hour class includes multimedia presentations, group discussion, and provides attendees with an information packet that follows the instruction and provides additional resources to be utilized following the class.  | \$     | 6,545.00   |
| Community Healing<br>Center   | Wellness Group     | The Recovery Life Group is based on the Stages of Change and its purpose is to assist persons in the maintenance phase. Its focus will be for persons who have established recovery either through a treatment program or other method of recovery. This group will be once a month for 3 hours. The facilitators are peer support specialists who are also in recovery. This is a county wide program and referrals from other agencies are accepted. The age requirement is 18 years and older.  | \$     | 11,220.00  |

### Berrien County FY24 - Summary of PA2 Proposals

|                             |                                    | Berrien County FY2024 Proposals  |              |
|-----------------------------|------------------------------------|--|--------------|
| Agency                      | Program/Service                    | Description  | Amount       |
| Community Healing<br>Center | Co-Occurring Jail<br>Treatment     | The jail program provides groups, case management, individual sessions, and recovery coaching for men and women who suffer from addiction and are incarcerated. The men's group meets on Wednesdays and the women's group meets on Thursdays. The groups are facilitated by a therapist and a certified peer recovery coach. The evidence-based program used is the Matrix Model. The inmates can participate in programing for the length of their incarceration if they choose. The goal of the program is to assist the person in preparing for recovery once they are released from jail.  | \$ 36,421.00 |
| Community Healing<br>Center | Recovery Housing -<br>Star of Hope | This program is specifically designed to help women with chemical dependency and to help guide them in changing their behaviors by engaging with them in person centered planning and by building healthy relationships. Each woman will be provided with an individualized plan for living a balanced life with successful recovery. During this program the women develop independence and increased self-awareness. They learn how to overcome life's diversities and how to cope in healthy ways to current life stressors. While staying at Star of Hope each woman will learn how to regain control of their lives, repair relationships that have been damaged by substance use, and in many cases, regain custody of their children. | \$ 30,000.00 |
| Riverwood                   | Jail Assessments                   | Alcohol and other drug use are commonly found among individuals with a history of criminal conduct. Research and various surveys show that from 50% to 80% of offenders have a history of problems with alcohol and other drug use and substance abuse. Timely assessment of substance use disorders while individuals are incarcerated can help with more efficient and effective aftercare planning once the individual is released from jail. Riverwood will provide biopsychosocial assessments to evaluate and assess possible substance use disorder and co-occurring disorders  | \$ 18,036.00 |

### Berrien County FY24 - Summary of PA2 Proposals

|              | Berrien County FY2024 Proposals |   |  |  |  |
|--------------|---------------------------------|---|--|--|--|
| Agency       | Program/Service                 | Description   | Amount   |  |  |
| Sacred Heart | Juvenile Home<br>Services       | The target population for this grant is youth detained by Berrien County Juvenile Center (BCJC) with a history of substance abuse and/or dependence, along with their families. Substance abuse treatment services for youth in the BCJC will be provided by an appropriately credentialed counselor from Harbortown Treatment Center (HTC). The HTC counselor will conduct substance abuse assessments to develop a treatment plan to address interventions needed for the youth.Treatment services provided to qualifying youth in the BCJC under this agreement may include: substance use disorder assessments, individual therapy, group therapy, family counseling, psychoeducational groups. | \$ 88,154.83                                     |  |  |
|              |                                 | Estimated PA2 Revenue Proposed PA2 Expenses Difference (Carryforward Impact)  | \$ 417,276.00<br>\$ 441,642.09<br>\$ (24,366.09) |  |  |

### Branch County FY24 - Summary of PA2 Proposals

|                               | Branch County FY 2024 PA2 Proposal Summary |  |              |  |  |
|-------------------------------|--|--|--------------|--|--|
| Agency                        | Program/Service                            | Description  | Amount       |  |  |
| Pines<br>Behavioral<br>Health | l .  | Covered services include court evaluations not covered by another source, outpatient treatment not covered by another funding source, contingency management, and staff development. | \$ 25,000.00 |  |  |

| Estimated PA2 Revenue            | \$<br>76,960.00 |
|----------------------------------|-----------------|
| Proposed PA2 Expenses            | \$<br>25,000.00 |
| Difference (Carryforward Impact) | \$<br>51,960.00 |

|                          | Calhoun County FY2024 Proposals |   |               |  |  |  |
|--------------------------|---------------------------------|---|---------------|--|--|--|
| Agency                   | Program/<br>Service             | Description   | Amount        |  |  |  |
| Calhoun 37th<br>Circuit  | Drug Treatment<br>Court         | Drug court case managers are the heart of the drug court program. From screening to program discharge, case managers have by far the most direct contact with program participants of any team member. Case managers are at the center of information and activities. Through the case managers screening and assessment activities, an individualized treatment plan is initiated. Case managers act as the entry and referral point for prevention and intervention services, connecting participants with appropriate services; i.e. substance abuse/mental health, life skills, MRT classes, self-help recovery support services, job readiness development, educational development, housing, parenting, anger management, etc. Working collaboratively with the courts, mental health and substance abuse treatment providers, educational institutions, employment services, health and dental providers, etc. they bring together the justice partners (i.e. judges, prosecutors, defense attorneys) and community stakeholders (i.e. treatment, schools, employers, families, social services, etc.). Request will fund 2 FTE case managers, drug testing, and participant incentives. | \$ 220,000.00 |  |  |  |
| Calhoun County 10th Dist | Sobriety Court                  | Probation Case Managers meet face-to-face weekly, biweekly and monthly with participants depending on which program phase a participant is in at the time. Case Managers help participants navigate through program requirements, administer alcohol/drug tests, identify community resources and monitor compliance with program requirements. Case Managers participate in the bi-weekly team review meetings and update all team members on the progress, or lack thereof, of every participant. Case Managers recommend to the review committee, including the Sobriety Court Judge, that a participant either be given an incentive or sanction for their behavior. The Case Managers monitor a participant's compliance with the Court's incentive or sanction. Funding will also cover drug testing.   | \$ 174,535.48 |  |  |  |

|  | Calhoun County FY2024 Proposals |  |              |  |  |
|--|---------------------------------|--|--------------|--|--|
| Agency                                       | Program/<br>Service             | Description  | Amount       |  |  |
| Calhoun County<br>10th Dist                  | Veteran's Court                 | The purpose of Veterans Treatment Court is to divert individuals charged with certain offenses into a program that brings treatment, community supervision and judicial supervision together. Participants are individually assessed for what treatment and support services they need in order to address the substance abuse or mental health issue that brought them into the criminal justice system. Funding will assist with drug testing expenses and other needs such as transportation and incentives.  | \$ 7,000.00  |  |  |
| Haven of Rest                                | Mens LRP                        | The Haven's Men's and Women's Life Recovery Programs (The "LRP's") are ongoing substance abuse treatment ministries to the chronically addicted. These programs are conducted physically in Battle Creek, at two separate facilities equipped for the Haven's use specifically for these LRP programs. The Men's LRP has a 15 year history of creating positive change in men's lives, allowing them to rehabilitate from substance and/or alcohol abuse and reconnect with the community in positive ways. The LRP's operate with a holistic, Christian faith-based view of patient-centered care, and use evidence-based practices extensively, applied through licensed and accredited therapists. Funding will assist with funding clinical treatment staff. | \$ 40,000.00 |  |  |
| Michigan<br>Rehabilitation<br>Services (MRS) | Vocational<br>Rehabilitation    | Local match to provide rehabiliation services for individuals with a substance use disorder. This agreement was developed in partnership with community substance abuse providers to enhance services for MRS customers with substance abuse disabilities. The program will provide a comprehensive and coordinated vocational rehabilitation service model to the targeted population. This will be accomplished through a team approach with MRS and local substance abuse service providers working together to enhance service delivery by providing and coordinating a full range of vocational rehabilitation services. Services will assist each identified customer served under this agreement to reach their identified employment goal.               | \$ 25,000.00 |  |  |

#### Calhoun County FY24 - Summary of PA2 Proposals

|               |                           | Calhoun County FY2024 Proposals   |        |            |
|---------------|---------------------------|---|--------|------------|
| Agency        | Program/<br>Service       | Description   | Amount | :          |
| Summit Pointe | Juvenile Home<br>Services | Effective treatment provides the young offender with the opportunity to make positive changes in their behavior. Treatment for the individual with the dual disorder of SUD and criminal behavior utilizes motivation enhancement strategies, cognitive behavioral approaches, and focuses on dynamic risk factors as promising targets for change. Treatment initiated within this setting should include an SUD assessment, short-term interventions and linking to community resources for ongoing treatment and monitoring. Services will include: assessment, group treatment, individual discharge planning and referral to community resources. Group therapy will utilize one of the following evidence based practices: MET/CBT5, Family Support Network, or Seeking Safety. | \$     | 25,000.00  |
|               | •                         | Estimated PA2 Revenue   | \$     | 380,388.00 |
|               |                           | Proposed PA2 Expenses   | \$     | 491,535.48 |
|               |                           | Difference (Carryforward Impact)  | \$ (:  | 111,147.48 |

|           |                 | Cass County FY 2024 Proposals  |                |                                      |
|-----------|-----------------|--|----------------|--------------------------------------|
| Agency    | Program/Service | Description  | Amount         |                                      |
| Woodlands | Jail Services   | Woodlands BHN seeks to continue their collaborative partnership with the Cass County Jail, for provision of treatment to incarcerated individuals who have a reported Stimulant Use Disorder and/or other Substance Use Disorder. As reflected in county demographics, Cass County has a high number of individuals who struggle with Methamphetamine and other Substance Use Disorders, often resulting in arrest, prison and the loss of parental custody of dependent children. Many of these individuals may later be eligible for deferred prosecution through the various Treatment Courts in our county. In effort to promote treatment outcomes and adherence upon release from jail, early treatment is recommended. The in-custody treatment groups have been found to be an effective and beneficial tool for use with long term management of Stimulant (Methamphetamine) Use Disorder and other Substance Use Disorders in Cass County. | \$             | 82,500.00                            |
| Woodlands | Family Group    | Woodlands seeks to improve treatment outcomes by providing an education group to family and friends of persons with Substance Use Disorders. Research suggests that successful recovery is improved when family/friends of persons in recovery are educated about Substance Use Disorder treatments and recovery concepts (SAMSHA TIP #39)  The PA-2 funding will be accessed to assist in paying for staff time and services in providing a biweekly Education Group. The Group will be 90 minutes and will meet face-to-face or via telehealth if circumstances dictate. Materials for the Group will be evidence-based and will draw largely form the Matrix Institute's Family Education Group curriculum.   | \$             | 11,440.00                            |
|           | 1               | Estimated PA2 Revenue Proposed PA2 Expenses Difference (Carryforward Impact)   | \$<br>\$<br>\$ | 84,826.00<br>93,940.00<br>(9,114.00) |

|                             |                                      | Kalamazoo County FY24 PA2 Proposal Summary  |        |        |
|-----------------------------|--------------------------------------|---|--------|--------|
| Agency                      | Program/Service                      | Description   | Amount |        |
| Community<br>Healing Center | Adolescent Drug<br>Assessment        | The Community Healing Centers partner with the Kalamazoo County 9th Circuit Court Family Division to provide substance abuse assessments for adolescents. An assessment is conducted to determine the diagnosis and treatment needs. Recommendations and referrals are provided to the court and client.  | \$ 21, | 876.00 |
| Community<br>Healing Center | Recovery Housing -<br>Bethany House  | This program is specifically designed to help women with chemical dependency and to help guide them in changing their behaviors by engaging with them in person centered planning and by building healthy relationships. Each woman will be provided with an individualized plan for living a balanced life with successful recovery. During this program the women develop independence and increased self-awareness. They learn how to overcome life's diversities and how to cope in healthy ways to current life stressors. While staying at the Healing House each woman will learn how to regain control of their lives, repair relationships that have been damaged by substance use, and in many cases, regain custody of their children. | \$ 26, | 154.00 |
| Community<br>Healing Center | Recovery Housing -<br>New Beginnings | New Beginnings provides gender specific housing for up to 12 men who are in early recovery from substance use disorders. The program provides a nurturing environment where men can address their emotional, social, and familial issues. The services provided while at New Beginnings are; individual case management, community based substance abuse counseling, education on developing a healthy lifestyle, promote self-growth, goal setting, budgeting, and peer support. The program's purpose is to help men, who have become homeless because of their substance use, build the tools they will need to return to a productive life through attending to their physical and mental health needs, finding a job or returning to school. | \$ 47, | 627.00 |
| Gryphon Place               | HELP Line                            | HELP-Line services provide information and referral to those community members seeking information regarding community services, mental health, or substance abuse services. The HELP-Line also provides crisis intervention services to community members who may be experiencing a mental health, substance abuse, or co-occurring crisis.  | \$ 36, | 000.00 |

|  | Kalamazoo County FY24 PA2 Proposal Summary  |   |              |  |  |
|--|---|---|--------------|--|--|
| Agency                                 | Program/Service   | Description   | Amount       |  |  |
| Gryphon Place Gatekeeper               | The Gryphon Place Gatekeeper Youth Suicide Prevention Program, developed by Gryphon Place, is a universal prevention program that is presented in both middle and high school classrooms via a standardized curriculum. The Gatekeeper Program helps to increase the likelihood that school gatekeepers, administrators, faculty, staff, and students can identify, intervene, and obtain help for at-risk youth. Additional goals of the program are to educate about issues of mental illness, depression, and substance abuse in a manner that reduces stigma and encourages help-seeking behaviors; and to develop positive coping skills, self-esteem, asset-building, stress reduction, and communication skills. | \$ 20,000.00  |              |  |  |
| Integrated<br>Services of<br>Kalamazoo | Emgergency Mental Health  | Emergency Mental Health (EMH) services provide 24-hour emergency support to individuals through outreach and office based activity as needed. EMH services are specific therapeutic actions, which may include: crisis response, direct face to face clinical evaluation including formal mental status examination, and evaluation of co-occurring and substance abuse disorders, to ensure that people receive quality services appropriate to their level of care needs. EMH services also facilitate the coordination of services to meet individual needs, links individual needs to community resources, coordinates with primary care and advocates for the least restrictive environment. Intervention may be completed by phone, in the office or in the community (e.g.: local emergency department, jail, etc.). Response to requests for services shall be expedient to individuals, families or associated others who are in a crisis episode and in accordance with Mental Health Code and MDHHS requirements. EMH staff use evidence based practices such as motivational interviewing and DBT skills coaching to help individuals resolve their emergency and to help place individuals in the correct level of care. EMH staff can help directly link individuals with treatment by assisting them in calling SWMBH. | \$ 56,400.00 |  |  |
| Integrated<br>Services of<br>Kalamazoo | Integrated Co-<br>Occurring Disorder<br>Treatment (IDDT)  | PA2 funding will be used to directly increase engagement and retention in SAMM services for individuals with co-occurring disorders. Lack of access to transportation to treatment activities is a barrier for individuals engaged in the SAMM program. ISK relies on PA2 funds to purchase bus tokens, gas cards and Lyft/Uber rides to provide individuals to be able to attend treatment activities.   | \$ 16,500.00 |  |  |

|  | Kalamazoo County FY24 PA2 Proposal Summary   |  |           |           |
|--|--|--|-----------|-----------|
| Agency   | Program/Service  | Description  | Amou      | ınt       |
| Integrated Oakland Drive Services of House Kalamazoo | The Oakland House Shelter programs are designed to move individuals from homelessness to permanent housing within 60 days. Individuals who have a disability and/or substance use disorder and are homeless or chronically homeless are in need of a rich set of resources including mental health, substance use disorder services, disability income, medical insurance, opportunities for supported employment and access to psychiatrists and other medical and clinical professionals. In addition, KCMHSAS is committed to a recovery, strength-based model for individuals receiving services. Request will assist with staffing for the program. | \$   | 34,000.00 |           |
| Integrated<br>Services of<br>Kalamazoo               | Mental Health<br>Recovery Court  | MHRC focuses on the treatment and rehabilitation of offenders with a history of serious and persistent mental illness, or co-occurring disorders, which is oftentimes the cause of the person's criminal involvement. After identification of a potential a MHRC participant, a clinical staff member will determine if the individual is open to KCMHSAS specialty services. If the individual is open, MHRC will contact the case manager and gather clinical information, a copy of the person center plan, and facilitate obtaining needed releases of information. If the potential participant is not open to KCMHSAS services, a MHRC clinical staff member will meet with the individual to screen for clinical eligibility to MHRC. Funding request is for MHRC staffing.   | \$        | 65,000.00 |
| Integrated<br>Services of<br>Kalamazoo               | FUSE   | Kalamazoo Community Mental Health & Substance Abuse Services (KCMHSAS) is part of a collaborative effort targeting frequent users of the Bronson Hospital emergency department (ED) with chronic unmanaged pain who are also homeless. The Frequent User System Engagement (FUSE) program will serve the population representing the highest utilizers of multiple community safety net systems, particularly those with complex medical and social needs as well as underlying mental health, behavioral health, and substance use disorder issues. These issues coupled with fragmented care significantly impact quality of life. The FUSE program seeks to create a system change, whole person approach addressing medical needs concurrent with mental health, substance use disorders, social service, and housing needs that contribute to high utilization of ED services, poor health outcomes, and poor life choices. The FUSE program will bridge safety net systems and the medical community, building communication between medical, mental health, substance use disorders, housing, and other disciplines that do not traditionally collaborate effectively. Request is to support staffing costs of the program. | \$        | 25,000.00 |
| Kalamazoo 8th<br>District Court                      | Mental Health<br>Recovery Court  | Funding request will assist MHRC participants with costs of drug screening, interlock devices, supplies, and training for MHRC staff.  | \$        | 4,950.00  |

|                                 |                   | Kalamazoo County FY24 PA2 Proposal Summary  |              |
|---------------------------------|-------------------|---|--------------|
| Agency                          | Program/Service   | Description   | Amount       |
| Kalamazoo 8th<br>District Court | Sobriety Court    | The mission of the 8th District Courts OWI Program is to reduce the number of participants who engage in subsequent DWI's or other drug/alcohol related criminal behavior and to reduce substance abuse by participants through referrals to appropriate levels of treatment, regardless of ability to pay. Funding will assist the OWI Court Program in the following areas: Treatment Services, Pro-social and recovery oriented services, PBT/ Interlock Devices, trainings for staff, and supplies.   | \$ 29,590.00 |
| Kalamazoo 8th<br>District Court | General Probation | An estimated 1,000 individuals are sentenced to "regular" or general supervision through the 8th District Court. The majority of these probationers are ordered to complete some type of substance abuse counseling, for which there is no available grant funding - unlike the specialty court programs. Many of these individuals, while consenting and often eager to comply with counseling, have limited financial means to pay for this court ordered treatment. Many qualify for outpatient services through local block grant funds, however, the cost of the initial assessment is not covered. The inability to pay this assessment fee (\$125-\$250) often keeps probationers from starting treatment and leads to probation violation warrants for failure to comply with court orders. This in turn often leads to a sentence of jail, all precipitated by an inability to pay. The ability to get probationers involved in substance abuse treatment as soon as possible after sentencing is a significant need. In addition, many probationers fail to report for drug/alcohol testing due to an inability to pay. This as well, often leads to a probation violation warrant for failure to test and subsequently a jail sentence. Funding will allow probationers to stay in counseling, therefore reducing jail sentences, and assist the general probation population in the following areas: assessment services, drug/alcohol testing, and supplies. | \$ 14,850.00 |

|  |                                    | Kalamazoo County FY24 PA2 Proposal Summary  |      |           |
|--|------------------------------------|---|------|-----------|
| Agency                                       | Program/Service                    | Description   | Amou | nt        |
| Kalamazoo 9th<br>Circuit                     | Drug Treatment<br>Court            | The mission of the 9th Circuit Court Drug Court Programs is to hold non-violent felony offenders accountable, to stop criminal activity related to the abuse of alcohol and drugs, and to increase the likelihood of successful rehabilitation of offenders through early, continuous, and intensive judicially supervised substance abuse treatment and other appropriate rehabilitation services that will allow participants to become more integrated in the community as productive and responsible members of society. DTCP's are designated a "priority population" drug treatment court, whose target population includes straddle and presumptive prison cell offenders, dependent upon drugs and/or alcohol, who are screened as high risk/high need using the COMPAS Assessment tool. The DTCP's are both a pre and post adjudication court, accepting those that plea into the program and probationers/parolees that are sentenced into the program. Funding will assist with costs associated with drug testing to assure compliance with treatment court programming requirements. | φ.   | 80,000.00 |
| Kalamazoo Health<br>and Human<br>Services    | Healthy<br>Babies/Healthy<br>Start | Healthy Babies Healthy Start is a community collaboration reducing fetal and infant mortality in Kalamazoo County, specifically focused on the 49001, 49006, 49007, and 49048 zip codes. These zip codes are specific to higher incidences of poverty, low birth weight infants, infant mortality, mental health issues, and alcohol and substance use or abuse. The project offers one on one support to families through case management and educational opportunities through in-home visits and/or community activities and outreach. Women are enrolled prenatally and provided services up to the infant's 2nd birthday. Enrolled moms are also encouraged to engage their infant's father or male caregiver in the newly implemented Fatherhood program to support the family as a unit. Teams work together to ensure both parents are provided education to sustain their infant's health and well-being. Funding will provide staffing, training, and other program related expenses.   | \$   | 87,000.00 |
| Michigan<br>Rehabilitation<br>Services (MRS) | Vocational<br>Rehabilitation       | Local match to provide rehabiliation services for individuals with a substance use disorder. This agreement was developed in partnership with community substance abuse providers to enhance services for MRS customers with substance abuse disabilities. The program will provide a comprehensive and coordinated vocational rehabilitation service model to the targeted population. This will be accomplished through a team approach with MRS and local substance abuse service providers working together to enhance service delivery by providing and coordinating a full range of vocational rehabilitation services. Services will assist each identified customer served under this agreement to reach their identified employment goal.  | \$   | 17,250.00 |

|                    |                       | Kalamazoo County FY24 PA2 Proposal Summary  |               |
|--------------------|-----------------------|---|---------------|
| Agency             | Program/Service       | Description   | Amount        |
| Recovery Institute | Recovery Coach        | As a peer run organization, RI serves as a resource to other organizations and employees at various levels to learn more about the process of recovery from addiction and strategies for recruiting, hiring and training Recovery Coaches. RI is also a resource for people in recovery who wish to enter employment in the field of addiction services as Recovery Coaches. It offers mentorship, volunteer opportunities and information about other training and professional development opportunities. The primary goal of this project is to expand Recovery Coach service capacity to the point where all Substance Use Disordered Service Providers in Kalamazoo have the knowledge and capacity to arrange Recovery Coaching for everyone who meets SWMBH eligibility standards.   | \$ 102,692.00 |
| WMU BHS            | Jail Programming      | Effective treatment provides the offender with the opportunity to make positive changes in their behavior. Treatment for the individual with the dual disorder of SUD and criminal behavior utilizes motivation enhancement strategies, cognitive behavioral approaches, and focuses on dynamic risk factors as promising targets for change. Treatment initiated with a clinical assessment and motivational enhancement activities, the treatment regimen employs cognitive behavioral approaches such as cognitive restructuring, social skill development, effective relapse prevention skills, skillful thinking training, and recidivism prevention approaches and the importance of developing community supports such as AA or NA. Services will include: assessment, group therapy, and individual discharge planning. Group therapy will utilize two evidence-based practice programming (Interactive Journaling-Breaking the Cycle-Getting Started Workbook and ATTC curriculum "Motivational Groups for Community Substance Abuse Groups"). | \$ 80,651.00  |
| WMU BHS            | Engagement<br>Texting | Social Media and the accompanying technology hold great potential for providers of behavioral health and physical health services to engage and encourage consumers in their efforts towards the establishment and maintenance of a recovery-oriented lifestyle. Text messaging is a common practice utilized by a individuals as a way to communicate. Regular and timely communication that encourages recovery, fosters health, and provides helpful tips for sustaining recovery, while preventing relapse, can be generated and delivered by text messaging. Text messages will be sent to communicate messages of hope, describe protective strategies and offer motivational support with current and past consumers.  | \$ 7,623.00   |

Estimated PA2 Revenue \$ 757,060.00
Proposed PA2 Expenses \$ 773,163.00
Difference (Carryforward Impact) \$ (16,103.00)

|                                |                                  | St. Joseph County FY24 PA2 Proposal Summary  |          |                          |
|--------------------------------|----------------------------------|--|----------|--------------------------|
| Agency                         | Program/Service                  | Description  | Amou     | nt                       |
| CMHSAS of<br>St Joe            | Drug Court Assessments/Testing   | PA2 funding is requested to provide drug and/or alcohol testing at the Day Reporting Center (DRC). The DRC is a branch of the Twin County Community Probation Center located in Three Rivers, Michigan. The DRC is the primary drug and alcohol testing facility in St. Joseph County supported and utilized by the County Courts for virtually all of its testing of those who are out on bond, on probation, parole and involved in other types of criminal cases where testing has been ordered as part of a conditional release.   | \$       | 43,200.00                |
| Community<br>Healing<br>Center | Recovery Housing -<br>Hope House | This program is specifically designed to help women with chemical dependency and to help guide them in changing their behaviors by engaging with them in person centered planning and by building healthy relationships. Each woman will be provided with an individualized plan for living a balanced life with successful recovery. During this program the women develop independence and increased self-awareness. They learn how to overcome life's diversities and how to cope in healthy ways to current life stressors. While staying at Hope House each woman will learn how to regain control of their lives, repair relationships that have been damaged by substance use, and in many cases, regain custody of their children. | \$       | 27,325.00                |
| St. Joe 3B<br>District Court   | Sobriety Court -<br>Interlock    | Through the use of an ignition interlock device, 3-B District Court Sobriety Court Program (SOBC) participants will be allowed access to employment, treatment services and other positive community resources with the reinstatement of their driving privileges through the Michigan Ignition Interlock Project which began in January 2011. Participants are eligible to have an Ignition Interlock device installed in their vehicle after 45 days of compliance with the SOBC program. Once installed, participants provide random breath tests while operating the vehicle.  | \$       | 5,000.00                 |
| St. Joe 3B<br>District Court   | Sobriety Court - Drug<br>Testing | Within a treatment court such as Sobriety Court, there are very few opportunities to objectively measure compliance. Drug/alcohol testing, when following evidence-based practices, can provide an objective measurement to determine if a participant is progressing. These tests can provide guidance on appropriateness of treatment levels, holds participants accountable, and gives timely and accurate assessment of substance use during a program. Sobriety court participants are required to be given frequent and random tests for the duration of the program. PA2 funding provides drug and/or alcohol testing   | \$       | 31,200.00                |
|                                |                                  |  |          |                          |
|                                |                                  | Estimated PA2 Revenue  | \$       | 121,142.00               |
|                                | <b>'</b>                         | Estimated PA2 Revenue Proposed PA2 Expenses  | \$<br>\$ | 121,142.00<br>106,725.00 |

|                               | Van Buren County FY24 PA2 Proposal Summary |   |     |            |  |  |  |
|-------------------------------|--|---|-----|------------|--|--|--|
| Agency                        | Program/Service                            | Description   | Amo | unt        |  |  |  |
| Van Buren<br>Circuit<br>Court | Circuit Specialty<br>Court                 | The Drug Treatment Court is a fifteen-month minimum program that provides intense services to non-violent offenders with the following requirements 1) random drug testing 2) case management 3) judicial supervision 4) treatment 5) ancillary services and 5) productivity requirements. The Sobriety Court is a minimum of a twelve-month program that provides intense services to non-violent OWI offenders with the following requirements 1) random drug testing 2) case management 3) judicial supervision 4) treatment 5) ancillary services and 5) productivity requirements. The purpose of these program is to divert non-violent offenders from costly and ineffective incarceration and provide services in the community to reduce recidivism and save taxpayer money. PA2 funding is requested for drug testing (\$25,000) and ignition interlock services for indigent participants (\$15,000). Additional request for FY24 includes funding recovery coach to help support participants throughout the program. | \$  | 64,765.00  |  |  |  |
| Van Buren<br>CMH              | Outpatient SUD                             | Variety of substance use disorder services including contingency management programming to increase attendance, providing assessments to individuals who are required to complete an SUD assessment due to an operating while intoxicated offense, and serving as a treatment representative at Van Buren specialty courts.   | \$  | 107,373.00 |  |  |  |
|                               | -  | Estimated PA2 Revenue   | \$  | 173,960.00 |  |  |  |
|                               |  | Proposed PA2 Expenses   | \$  | 172,138.00 |  |  |  |
|                               |  | Difference (Carryforward Impact)  | \$  | 1,822.00   |  |  |  |

### SOUTHWEST MICHIGAN BEHAVIORAL HEALTH PROGRAM BUDGET SUMMARY

| POPULATION(S):               | □ MIA        | ☐ SED |               | □ DDA              | □ DDC | □ SA            |
|------------------------------|--------------|-------|---------------|--------------------|-------|-----------------|
| PROGRAM:                     |              |       |               | PROGRAM            | ICFDA | DATE PREPARED:  |
|                              |              |       |               | PUBLIC ACT 2 - PA2 | N/A   | 7/31/2023       |
| 8th District Court Probation |              |       |               | - Please Select -  | #N/A  | BUDGET PERIOD:  |
|                              |              |       |               | - Please Select -  | #N/A  | From: 10/1/2022 |
| CONTRACTOR NAME:             |              |       |               | - Please Select -  | #N/A  |                 |
| 8th District Court Probation |              |       |               |                    |       | To: 9/30/2023   |
| MAILING ADDRESS (Number a    | nd Street):  |       |               | BUDGET AGREEMEN    | T:    |                 |
| 227 W. Michigan Ave.         |              |       |               | ☑ ORIGINAL         |       | ☐ AMENDMENT     |
| CITY:                        | STATE: ZIF   | CODE  |               | AMENDMENT NO:      |       | FEDERAL TAX ID: |
| Kalamazoo                    | MI MI        | OODL. | 49007         | AWENDINENT NO.     |       | 38-6004860      |
| Talama200                    | IVII         |       | 43001         |                    |       | 30-0004000      |
| EXPENDITURE CATE             | EGORY        | OWIC  | Court Program | General Probation  |       | TOTAL BUDGET    |
| 1. SALARIES AND WAGES        |              |       | _             | _                  |       | _               |
| 2. FRINGE BENEFITS           |              |       | -             | -                  | 1     | -               |
| 3. TRAVEL                    |              |       | _             | _                  |       | -               |
| 4. SUPPLIES AND MATERIALS    | 3            |       | 1,200.00      | 500.00             |       | 1,700.00        |
| 5. CONTRACTUAL               |              |       | 19,200.00     | 9,400.00           |       | 28,600.00       |
| 6. EQUIPMENT                 |              |       | -             | -                  |       | -               |
| 7. UTILITIES                 |              |       | _             | -                  |       | -               |
| 8. INSURANCE                 |              |       | -             | -                  |       | -               |
| 9. REPAIRS AND MAINTENAN     | CE           |       | -             | -                  |       | -               |
| 10. RENTAL/ LEASE            |              |       | -             | -                  |       | -               |
| 11. OTHER EXPENSES           |              |       | 4,500.00      | 2,000.00           |       | 6,500.00        |
|                              |              |       |               |                    |       |                 |
| 12. TOTAL DIRECT EXPENDIT    | JRES         |       |               |                    |       |                 |
| (Sum of Lines 1-11)          |              | \$    | 24,900.00     | \$ 11,900.00       |       | \$ 36,800.00    |
| 13. INDIRECT COSTS           |              |       |               |                    |       |                 |
| Rate %                       |              |       | 2,490.00      | 1,190.00           |       | 3,680.00        |
| 14. TOTAL EXPENDITURES FL    | INDED        |       |               |                    |       |                 |
| (Sum of Lines 12-13)         |              | \$    | 27,390.00     | \$ 13,090.00       |       | \$ 40,480.00    |
| SOURCE OF FUN                | IDS          |       |               |                    |       |                 |
| 15. FEES AND COLLECTIONS     |              |       | -             | -                  |       | -               |
| 16. SWMBH                    |              |       | -             | -                  |       | -               |
| 17. LOCAL/MATCH              |              |       | -             | -                  |       | -               |
| 18 21. SWMBH FUNDING SOL     | JRCE         |       | -             | -                  |       | -               |
| PUBLIC ACT 2 - PA2           |              |       | 27,390.00     | 13,090.00          |       | 40,480.00       |
| - Please Select -            |              |       | -             | -                  |       | -               |
| - Please Select -            |              |       | -             | -                  |       | -               |
| - Please Select -            |              |       | -             | -                  |       | -               |
| 22. OTHERS                   |              |       | -             | -                  |       | -               |
| 23. TOTAL FUNDING            |              | \$    | 27,390.00     | \$ 13,090.00       |       | \$ 40,480.00    |
| SECTION 2.3.: ABILITY TO PAY | / DETERMINAT | ION   |               | ☐ YES              | □ NO  |                 |

29

☐ YES

 $\square$  NO

**SECTION 2.4:** COORDINATION OF BENEFITS

## SOUTHWEST MICHIGAN BEHAVIORAL HEALTH PROGRAM BUDGET - COST DETAIL

| PROGRAM:  |                     | BUDGET PERIOD        |                               |         | E PREPARED:   |
|---|---------------------|----------------------|-------------------------------|---------|---------------|
| OWI Court Program                                 |                     | From: 10/01/         |                               |         | 07/31/23      |
| CONTRACTOR NAME:                                  |                     | BUDGET AGREEI        | MENT:                         | AME     | ENDMENT NO:   |
| 8th District Court Probation                      |                     | ☑ ORIGINAL           | ☐ AMENDMENT                   |         | 0             |
|   |                     |                      |                               | -       |               |
| 1. SALARIES AND WAGES                             |                     |                      |                               |         |               |
| POSITION DESCRIPTION                              | (                   | COMMENTS             | FTE REQUIRE                   | D TO    | OTAL SALARY   |
|   |                     |                      |                               |         |               |
|   |                     |                      |                               |         |               |
|   |                     |                      |                               |         |               |
|   |                     |                      |                               |         |               |
|   |                     |                      |                               |         | <del>-</del>  |
|   |                     |                      |                               |         |               |
|   |                     |                      |                               |         |               |
|   |                     |                      |                               |         |               |
|   |                     |                      |                               |         |               |
|   |                     |                      |                               |         |               |
| 1. TOTAL SALARIES AND WAGES                       |                     |                      | 0                             | .000 \$ |               |
|   |                     | 0014000175           | 0/                            |         |               |
| 2. FRINGE BENEFITS (SPECIFY)  □ FICA □ HEALTH INS |                     | COMPOSITE RAT        |                               |         |               |
| ☐ FICA ☐ HEALTH INS ☐ UNEMPLOY INS ☐ LIFE INS     | ☐ HEARII<br>☐ DENTA |                      | ORT TERM DISB<br>NG TERM DISB |         | -             |
| ☐ RETIREMENT ☐ VISION INS                         | □ WORK              |                      | HER: specify                  |         |               |
| 2. TOTAL FRINGE BENEFITS                          | □ WORK              | COM                  | TEX. Specify                  | \$      | <u>-</u>      |
| 2. 10 1/12 1 1/1/02 B2/12/110                     |                     |                      |                               |         |               |
| 3. TRAVEL (Specify if category exceeds 10         | 0% of Total         | Expenditures)        |                               |         |               |
|   |                     | ,                    |                               |         | -             |
|   |                     |                      |                               |         |               |
|   |                     |                      |                               |         |               |
|   |                     |                      |                               |         |               |
| 3. TOTAL TRAVEL                                   |                     |                      |                               | \$      | -             |
| 4. SUPPLIES AND MATERIALS (Specify if             | f category e        | exceeds 10% of To    | tal Evpenditures)             |         |               |
| Bus tokens, incentive gift cards, planners/ca     |                     |                      |                               |         | 1,200.00      |
| Bus tekens, incentive girt cards, planners, of    | aicridaro, ri       | coovery books, sna   | ons a waters                  |         | 1,200.00      |
|   |                     |                      |                               |         |               |
|   |                     |                      |                               |         |               |
| 4. TOTAL SUPPLIES AND MATERIALS                   |                     |                      |                               | \$      | 1,200.00      |
|   |                     |                      |                               |         |               |
| 5. CONTRACTUAL (Subcontracts)                     |                     |                      |                               |         |               |
| <u>Name</u>                                       | 1                   | <u>Addres</u>        | <u>ss</u>                     |         | <u>Amount</u> |
| WMU Behavorial Health, EUCHC, Freedom             |                     |                      |                               |         | 4,000.00      |
| Office of Community Communities                   | 4404 Haal           | ly Ct. Kalamasaa N   | AL 40040                      |         | 6,000,00      |
| Office of Community Corrections                   | 1421 Heal           | y St., Kalamazoo, N  | VII 49048                     |         | 6,000.00      |
| Recovery Institute (Recovery Coaches)             | 1020 S W            | /estnedge, Kalama    | 700 MI 49008                  | _       | 4,000.00      |
| Treesevery mattate (receivery codenes)            | 1020 C. VV          | restricage, italamaz | 200, 1411 43000               |         | +,000.00      |
| PMHC/DUI- RANT Services                           | 1500 Mark           | cet St., Suite 1500. | Philadelphia, PA 191          | 02      | 1,200.00      |
|   |                     | ,                    | , , , , , , , , ,             |         | , ::::0       |
| Licensed Michigan Ignition Interlock Agenci       |                     |                      |                               |         | 4,000.00      |
|   |                     |                      |                               |         |               |
|   |                     |                      |                               |         |               |
| 5. TOTAL CONTRACTUAL                              |                     | 30                   |                               | \$      | 19,200.00     |

#### SOUTHWEST MICHIGAN BEHAVIORAL HEALTH **PROGRAM BUDGET - COST DETAIL**

| 6. EQUIPMENT (Specify)  |    | <u>Amount</u> |
|---|----|---------------|
|   |    |               |
|   |    |               |
| 6. TOTAL EQUIPMENT  | \$ | -             |
| 7. UTILITIES (Specify)  |    |               |
|   |    | -             |
| 7. TOTAL UTILITIES  | ¢. |               |
| 7. TOTAL UTILITIES  | \$ |               |
| 8. INSURANCE (Specify)  |    | -             |
|   |    |               |
| 8. TOTAL INSURANCE  | \$ | _             |
|   |    |               |
| 9. REPAIRS AND MAINTENANCE (Specify)  |    | -             |
|   |    |               |
| 9. TOTAL REPAIRS AND MAINTENANCE  | \$ | _             |
|   | ΙΨ |               |
| 10. RENTAL/LEASE (Specify)  |    | _             |
|   |    |               |
| 10. TOTAL RENTAL/LEASE  | \$ | -             |
|   | 1  | A             |
| 11. OTHER EXPENSES (Specify)  |    | <u>Amount</u> |
| State, Local and National trainings for OWI Court teammembers and/or Advisory Board Members |    | 4,500.00      |
|   |    |               |
| 11. TOTAL OTHER EXPENSES  | \$ | 4,500.00      |
| 12 TOTAL DIDECT EXPENDITURES (Sum of Totals 4.44)   | \$ | 24 000 00     |
| 12. TOTAL DIRECT EXPENDITURES (Sum of Totals 1-11)  | Φ  | 24,900.00     |
| 13. INDIRECT COSTS  INDIRECT RATE 10.00%  |    | 2,490.00      |
|   |    |               |
| 13. TOTAL INDIRECT COSTS  | \$ | 2,490.00      |
| 14. TOTAL EXPENDITURES FUNDED (Sum of Lines 12-13)  | \$ | 27,390.00     |

## SOUTHWEST MICHIGAN BEHAVIORAL HEALTH PROGRAM BUDGET - COST DETAIL

| PROGRAM:                                     | BUDGET PERIOD:                  |                     | DATE PREPARED: |
|--|---------------------------------|---------------------|----------------|
| General Probation                            | From: 10/01/22                  | To: 09/30/23        |                |
| CONTRACTOR NAME:                             | BUDGET AGREEME                  | ENT:                | AMENDMENT NO:  |
| 8th District Court Probation                 | ☐ ORIGINAL                      | ☐ AMENDMENT         | 0              |
|  |                                 |                     |                |
| 1. SALARIES AND WAGES                        |                                 |                     |                |
| POSITION DESCRIPTION                         | COMMENTS                        | FTE REQUIRED        | TOTAL SALARY   |
|  |                                 |                     |                |
|  |                                 |                     |                |
|  |                                 |                     |                |
|  |                                 |                     |                |
|  |                                 |                     |                |
|  |                                 |                     |                |
|  |                                 |                     |                |
|  |                                 |                     |                |
|  |                                 |                     |                |
|  |                                 |                     |                |
| 1. TOTAL SALARIES AND WAGES                  |                                 | 0.000               | _              |
| 1. TOTAL GALARILO AND WAGES                  |                                 | 0.000               |                |
| 2. FRINGE BENEFITS (SPECIFY)                 | COMPOSITE RATE                  | %                   |                |
| ☐ FICA ☐ HEALTH INS                          |                                 | TERM DISB           | _              |
| ☐ UNEMPLOY INS ☐ LIFE INS                    |                                 | TERM DISB           |                |
| ☐ RETIREMENT ☐ VISION INS                    | ☐ WORK COMP ☐ OTHER             | R: specify          |                |
| 2. TOTAL FRINGE BENEFITS                     |                                 | •                   | -              |
|  |                                 |                     |                |
| 3. TRAVEL (Specify if category exceeds 10    | )% of Total Expenditures)       |                     |                |
|  |                                 |                     |                |
|  |                                 |                     |                |
|  |                                 |                     |                |
|  |                                 |                     |                |
| 3. TOTAL TRAVEL                              |                                 |                     | -              |
| LA CUERTIES AND MATERIALS (S. 16.11          |                                 | F 111 \             | 1              |
| 4. SUPPLIES AND MATERIALS (Specify if        | •                               | • ,                 | 500.00         |
| Bus tokens, incentives, gift cards, personal | care items, planners/calendars, | and school supplies | 500.00         |
|  |                                 |                     |                |
|  |                                 |                     |                |
| 4. TOTAL SUPPLIES AND MATERIALS              |                                 |                     | \$ 500.00      |
| 4. TO TAL GOTT LIEG AND MATERIALS            |                                 |                     | ψ              |
| 5. CONTRACTUAL (Subcontracts)                |                                 |                     |                |
| Name   | Address                         |                     | Amount         |
| BHS, EUCHC, Family Health Center, Freed      |                                 |                     | 2,000.00       |
|  |                                 |                     | 2,000.00       |
| Smart Start Michigan (In Home Ignition Inte  | 42111 Irwin, Harrison Twp., MI  | 49045               |                |
| Nationwide Interlock (In Home Ignition Inter |                                 |                     |                |
| Total Court Services (In Home Ignition Inter |                                 |                     | 1,000.00       |
| , , ,  | ·                               |                     |                |
| Office of Community Corrections              | 1421 Healy St. Kalamazoo, MI    | 49048               | 3,000.00       |
|  |                                 |                     |                |
| ADE Inc. (Risk/Needs testing)                | PO Box 660, Clarkston, MI 483   | 347                 | 1,400.00       |
| Drug Testing Services - TBD                  | TBD                             |                     | 2,000.00       |
|  |                                 |                     |                |
| 5. TOTAL CONTRACTUAL                         | 32                              |                     | \$ 9,400.00    |

#### SOUTHWEST MICHIGAN BEHAVIORAL HEALTH **PROGRAM BUDGET - COST DETAIL**

| State, National and Local trainings for Probatoin Staff  2,000.00  11. TOTAL OTHER EXPENSES  \$ 2,000.00  12. TOTAL DIRECT EXPENDITURES (Sum of Totals 1-11)  \$ 11,900.00  13. INDIRECT COSTS  INDIRECT RATE  10.00%  1,190.00  13. TOTAL INDIRECT COSTS  \$ 1,190.00  | 6. EQUIPMENT (Specify)                                  |               |        |    | <u>Amount</u> |
|---|---|---------------|--------|----|---------------|
| 7. UTILITIES (Specify)  7. TOTAL UTILITIES  8. INSURANCE (Specify)  8. IOTAL INSURANCE  9. REPAIRS AND MAINTENANCE (Specify)  9. TOTAL REPAIRS AND MAINTENANCE  10. RENTAL/LEASE (Specify)  10. TOTAL RENTAL/LEASE  11. OTHER EXPENSES (Specify)  State, National and Local trainings for Probatoin Staff  2.000.00  11. TOTAL DIRECT EXPENDITURES (Sum of Totals 1-11)  13. INDIRECT COSTS  INDIRECT RATE  10.00%  1.190.00  12. TOTAL INDIRECT COSTS  INDIRECT RATE  10.00%  1.190.00  1.190.00 |   |               |        |    |               |
| 7. UTILITIES (Specify)  7. TOTAL UTILITIES  8. INSURANCE (Specify)  8. IOTAL INSURANCE  9. REPAIRS AND MAINTENANCE (Specify)  9. TOTAL REPAIRS AND MAINTENANCE  10. RENTAL/LEASE (Specify)  10. TOTAL RENTAL/LEASE  11. OTHER EXPENSES (Specify)  State, National and Local trainings for Probatoin Staff  2.000.00  11. TOTAL DIRECT EXPENDITURES (Sum of Totals 1-11)  13. INDIRECT COSTS  INDIRECT RATE  10.00%  1.190.00  12. TOTAL INDIRECT COSTS  INDIRECT RATE  10.00%  1.190.00  1.190.00 |   |               |        |    |               |
| 7. TOTAL UTILITIES \$  8. INSURANCE (Specify)  8. TOTAL INSURANCE \$  9. REPAIRS AND MAINTENANCE (Specify)  9. TOTAL REPAIRS AND MAINTENANCE (Specify)  10. RENTAL/LEASE (Specify)  10. TOTAL RENTAL/LEASE (Specify)  State, National and Local trainings for Probatoin Staff 2,000.00  11. TOTAL OTHER EXPENSES \$  12. TOTAL DIRECT EXPENDITURES (Sum of Totals 1-11) \$  13. INDIRECT COSTS  INDIRECT RATE 10.00% 1,190.00  14. TOTAL INDIRECT COSTS  INDIRECT RATE 10.00% 5  1,190.00         | 6. TOTAL EQUIPMENT                                      |               |        | \$ | -             |
| 8. INSURANCE (Specify)  9. REPAIRS AND MAINTENANCE (Specify)  9. TOTAL REPAIRS AND MAINTENANCE  10. RENTAL/LEASE (Specify)  10. TOTAL RENTAL/LEASE  11. OTHER EXPENSES (Specify)  State, National and Local trainings for Probatoin Staff  2,000.00  11. TOTAL OTHER EXPENSES  12. TOTAL DIRECT EXPENDITURES (Sum of Totals 1-11)  13. INDIRECT COSTS  INDIRECT RATE  10.00%  1.190.00  13. TOTAL INDIRECT COSTS  INDIRECT RATE  10.00%  1.190.00  1.190.00                                       | 7. UTILITIES (Specify)                                  |               |        |    |               |
| 8. INSURANCE (Specify)  9. REPAIRS AND MAINTENANCE (Specify)  9. TOTAL REPAIRS AND MAINTENANCE  10. RENTAL/LEASE (Specify)  10. TOTAL RENTAL/LEASE  11. OTHER EXPENSES (Specify)  State, National and Local trainings for Probatoin Staff  2,000.00  11. TOTAL OTHER EXPENSES  12. TOTAL DIRECT EXPENDITURES (Sum of Totals 1-11)  13. INDIRECT COSTS  INDIRECT RATE  10.00%  1.190.00  13. TOTAL INDIRECT COSTS  INDIRECT RATE  10.00%  1.190.00  1.190.00                                       |   |               |        |    |               |
| 8. INSURANCE (Specify)  9. REPAIRS AND MAINTENANCE (Specify)  9. TOTAL REPAIRS AND MAINTENANCE  10. RENTAL/LEASE (Specify)  10. TOTAL RENTAL/LEASE  11. OTHER EXPENSES (Specify)  State, National and Local trainings for Probatoin Staff  2,000.00  11. TOTAL OTHER EXPENSES  12. TOTAL DIRECT EXPENDITURES (Sum of Totals 1-11)  13. INDIRECT COSTS  INDIRECT RATE  10.00%  1.190.00  13. TOTAL INDIRECT COSTS  INDIRECT RATE  10.00%  1.190.00  1.190.00                                       |   |               |        |    |               |
| 8. TOTAL INSURANCE \$ -  9. REPAIRS AND MAINTENANCE (Specify)  9. TOTAL REPAIRS AND MAINTENANCE \$ -  10. RENTAL/LEASE (Specify)  10. TOTAL RENTAL/LEASE \$ -  11. OTHER EXPENSES (Specify)  State, National and Local trainings for Probatoin Staff 2,000.00  11. TOTAL OTHER EXPENSES \$ 2,000.00  12. TOTAL DIRECT EXPENDITURES (Sum of Totals 1-11) \$ 11,900.00  13. INDIRECT COSTS  INDIRECT RATE 10.00% 1,190.00  13. TOTAL INDIRECT COSTS \$ 1,190.00                                     | 7. TOTAL UTILITIES                                      |               |        | \$ | -             |
| 9. REPAIRS AND MAINTENANCE (Specify)  9. TOTAL REPAIRS AND MAINTENANCE \$ -  10. RENTAL/LEASE (Specify)  10. TOTAL RENTAL/LEASE \$ -  11. OTHER EXPENSES (Specify)  State, National and Local trainings for Probatoin Staff 2,000.00  11. TOTAL OTHER EXPENSES \$ 2,000.00  12. TOTAL DIRECT EXPENDITURES (Sum of Totals 1-11) \$ 11,900.00  13. INDIRECT COSTS INDIRECT RATE 10.00% 1,190.00  13. TOTAL INDIRECT COSTS \$ 1,190.00   | 8. INSURANCE (Specify)                                  |               |        |    |               |
| 9. REPAIRS AND MAINTENANCE (Specify)  9. TOTAL REPAIRS AND MAINTENANCE \$ -  10. RENTAL/LEASE (Specify)  10. TOTAL RENTAL/LEASE \$ -  11. OTHER EXPENSES (Specify)  State, National and Local trainings for Probatoin Staff 2,000.00  11. TOTAL OTHER EXPENSES \$ 2,000.00  12. TOTAL DIRECT EXPENDITURES (Sum of Totals 1-11) \$ 11,900.00  13. INDIRECT COSTS INDIRECT RATE 10.00% 1,190.00  13. TOTAL INDIRECT COSTS \$ 1,190.00   |   |               |        |    |               |
| 9. REPAIRS AND MAINTENANCE (Specify)  9. TOTAL REPAIRS AND MAINTENANCE \$ -  10. RENTAL/LEASE (Specify)  10. TOTAL RENTAL/LEASE \$ -  11. OTHER EXPENSES (Specify)  State, National and Local trainings for Probatoin Staff 2,000.00  11. TOTAL OTHER EXPENSES \$ 2,000.00  12. TOTAL DIRECT EXPENDITURES (Sum of Totals 1-11) \$ 11,900.00  13. INDIRECT COSTS INDIRECT RATE 10.00% 1,190.00  13. TOTAL INDIRECT COSTS \$ 1,190.00   | 8 TOTAL INSURANCE                                       |               |        | \$ | _             |
| 9. TOTAL REPAIRS AND MAINTENANCE \$ -  10. RENTAL/LEASE (Specify)  10. TOTAL RENTAL/LEASE \$ -  11. OTHER EXPENSES (Specify)  State, National and Local trainings for Probatoin Staff 2,000.00  11. TOTAL OTHER EXPENSES \$ 2,000.00  12. TOTAL DIRECT EXPENDITURES (Sum of Totals 1-11) \$ 11,900.00  13. INDIRECT COSTS  INDIRECT RATE 10.00% 1,190.00  13. TOTAL INDIRECT COSTS \$ 1,190.00  |   |               |        | Ψ  |               |
| 10. RENTAL/LEASE (Specify)  10. TOTAL RENTAL/LEASE \$ -  11. OTHER EXPENSES (Specify)  State, National and Local trainings for Probatoin Staff 2,000.00  11. TOTAL OTHER EXPENSES \$ 2,000.00  12. TOTAL DIRECT EXPENDITURES (Sum of Totals 1-11) \$ 11,900.00  13. INDIRECT COSTS  INDIRECT RATE 10.00% 1,190.00  13. TOTAL INDIRECT COSTS \$ 1,190.00   | 9. REPAIRS AND MAINTENANCE (Specify)                    |               |        |    |               |
| 10. RENTAL/LEASE (Specify)  10. TOTAL RENTAL/LEASE \$ -  11. OTHER EXPENSES (Specify)  State, National and Local trainings for Probatoin Staff 2,000.00  11. TOTAL OTHER EXPENSES \$ 2,000.00  12. TOTAL DIRECT EXPENDITURES (Sum of Totals 1-11) \$ 11,900.00  13. INDIRECT COSTS  INDIRECT RATE 10.00% 1,190.00  13. TOTAL INDIRECT COSTS \$ 1,190.00   |   |               |        |    |               |
| 10. TOTAL RENTAL/LEASE \$ -  11. OTHER EXPENSES (Specify) Amount State, National and Local trainings for Probatoin Staff 2,000.00  11. TOTAL OTHER EXPENSES \$ 2,000.00  12. TOTAL DIRECT EXPENDITURES (Sum of Totals 1-11) \$ 11,900.00  13. INDIRECT COSTS INDIRECT RATE 10.00% 1,190.00  13. TOTAL INDIRECT COSTS \$ 1,190.00  | 9. TOTAL REPAIRS AND MAINTENANCE                        |               |        | \$ | -             |
| 10. TOTAL RENTAL/LEASE \$ -  11. OTHER EXPENSES (Specify) Amount State, National and Local trainings for Probatoin Staff 2,000.00  11. TOTAL OTHER EXPENSES \$ 2,000.00  12. TOTAL DIRECT EXPENDITURES (Sum of Totals 1-11) \$ 11,900.00  13. INDIRECT COSTS INDIRECT RATE 10.00% 1,190.00  13. TOTAL INDIRECT COSTS \$ 1,190.00  | 10. RENTAL/LEASE (Specify)                              |               |        |    |               |
| 11. OTHER EXPENSES (Specify)  State, National and Local trainings for Probatoin Staff  2,000.00  11. TOTAL OTHER EXPENSES  \$ 2,000.00  12. TOTAL DIRECT EXPENDITURES (Sum of Totals 1-11)  \$ 11,900.00  13. INDIRECT COSTS  INDIRECT RATE  10.00%  1,190.00  13. TOTAL INDIRECT COSTS  \$ 1,190.00  |   |               |        |    |               |
| 11. OTHER EXPENSES (Specify)  State, National and Local trainings for Probatoin Staff  2,000.00  11. TOTAL OTHER EXPENSES  \$ 2,000.00  12. TOTAL DIRECT EXPENDITURES (Sum of Totals 1-11)  \$ 11,900.00  13. INDIRECT COSTS  INDIRECT RATE  10.00%  1,190.00  13. TOTAL INDIRECT COSTS  \$ 1,190.00  |   |               |        |    |               |
| State, National and Local trainings for Probatoin Staff  2,000.00  11. TOTAL OTHER EXPENSES  \$ 2,000.00  12. TOTAL DIRECT EXPENDITURES (Sum of Totals 1-11)  \$ 11,900.00  13. INDIRECT COSTS  INDIRECT RATE  10.00%  1,190.00  13. TOTAL INDIRECT COSTS  \$ 1,190.00  | 10. TOTAL RENTAL/LEASE                                  |               |        | \$ | -             |
| 11. TOTAL OTHER EXPENSES \$ 2,000.00  12. TOTAL DIRECT EXPENDITURES (Sum of Totals 1-11) \$ 11,900.00  13. INDIRECT COSTS INDIRECT RATE 10.00% 1,190.00  13. TOTAL INDIRECT COSTS \$ 1,190.00   | 11. OTHER EXPENSES (Specify)                            |               |        |    | <u>Amount</u> |
| 12. TOTAL DIRECT EXPENDITURES (Sum of Totals 1-11) \$ 11,900.00  13. INDIRECT COSTS  INDIRECT RATE 10.00% 1,190.00  13. TOTAL INDIRECT COSTS \$ 1,190.00  | State, National and Local trainings for Probatoin Staff |               |        |    | 2,000.00      |
| 12. TOTAL DIRECT EXPENDITURES (Sum of Totals 1-11) \$ 11,900.00  13. INDIRECT COSTS  INDIRECT RATE 10.00% 1,190.00  13. TOTAL INDIRECT COSTS \$ 1,190.00  |   |               |        |    |               |
| 12. TOTAL DIRECT EXPENDITURES (Sum of Totals 1-11) \$ 11,900.00  13. INDIRECT COSTS  INDIRECT RATE 10.00% 1,190.00  13. TOTAL INDIRECT COSTS \$ 1,190.00  |   |               |        |    |               |
| 13. INDIRECT COSTS  INDIRECT RATE 10.00% 1,190.00  13. TOTAL INDIRECT COSTS \$ 1,190.00   | 11. TOTAL OTHER EXPENSES                                |               |        | \$ | 2,000.00      |
| 13. TOTAL INDIRECT COSTS \$ 1,190.00  | 12. TOTAL DIRECT EXPENDITURES (Sum of Totals 1-11)      |               |        | \$ | 11,900.00     |
| 13. TOTAL INDIRECT COSTS \$ 1,190.00  | 13. INDIRECT COSTS                                      |               |        |    |               |
| 22  |   | INDIRECT RATE | 10.00% |    | 1,190.00      |
| 14. TOTAL EXPENDITURES FUNDED (Sum of Lines 12-13) 33 \$ 13.090.00  | 13. TOTAL INDIRECT COSTS                                |               |        | \$ | 1,190.00      |
| \   | 14. TOTAL EXPENDITURES FUNDED (Sum of Lines 12-13)      | 33            |        | \$ | 13,090.00     |

## SOUTHWEST MICHIGAN BEHAVIORAL HEALTH ALCOHOL TAX PLAN - FY23

|   | Approved<br>Budget<br>FY 22<br>Oct - Sep | Approved<br>Budget<br>FY 23<br>Oct - Sep | Amended<br>Budget<br>FY 23<br>Oct - Sep | Inc/(Dec)<br>over approved<br>FY 23<br>Budget |
|---|--|--|---|---|
| Revenue:                                    |  |  |   |   |
| Prior Year(s) Carryover                     | 4,894,188                                | 5,086,268                                | 5,086,268                               | -   |
| PA2 Revenue                                 | 2,180,407                                | 1,844,728                                | 1,844,728                               | =   |
| Total Revenue                               | 7,074,595                                | 6,930,996                                | 6,930,996                               | -   |
| Expenses:<br>RESIDENTIAL TREATMENT SERVICES | 132,627                                  | 135,106                                  | 135,106                                 | -   |
| OUTPATIENT TREATMENT SERVICES               | 1,819,548                                | 1,772,378                                | 1,888,264                               | 115,886                                       |
| PREVENTION SERVICES                         | 252,795                                  | 196,097                                  | 196,097                                 |   |
| Total Expenses                              | 2,204,970                                | 2,103,581                                | 2,219,467                               | 115,886                                       |
| Total Carryover                             | 4,869,625                                | 4,827,414                                | 4,711,529                               | (115,886)                                     |

## SOUTHWEST MICHIGAN BEHAVIORAL HEALTH ALCOHOL TAX PLAN - FY23

|   | Approved<br>Budget<br>FY 22<br>Oct - Sep | Approved<br>Budget<br>FY 23<br>Oct - Sep | Amended<br>Budget<br>FY 23<br>Oct - Sep | Inc/(Dec)<br>over approved<br>FY 23<br>Budget |
|---|--|--|---|---|
| Barry OUTPATIENT TREATMENT SERVICES               | 76,880<br>-                              | 61,260                                   | 61,260                                  | -   |
| PREVENTION SERVICES<br>Total                      | 76,880                                   | 61,260                                   | 61,260                                  | -   |
| Berrien   |  |  |   |   |
| OUTPATIENT TREATMENT SERVICES                     | 327,529                                  | 323,420                                  | 323,420                                 | -   |
| PREVENTION SERVICES                               | 100,000                                  | 100,000                                  | 100,000                                 | -   |
| Total   | 427,529                                  | 423,420                                  | 423,420                                 | -   |
| Branch  |  |  |   |   |
| OUTPATIENT TREATMENT SERVICES PREVENTION SERVICES | 80,190<br>-                              | 18,000                                   | 18,000                                  | -   |
| Total   | 80,190                                   | 18,000                                   | 18,000                                  | -   |
| Calhoun   |  |  |   |   |
| OUTPATIENT TREATMENT SERVICES                     | 517,860                                  | 518,619                                  | 623,605                                 | 104,986                                       |
| PREVENTION SERVICES                               | 96,795                                   | 40,097                                   | 40,097                                  | -   |
| Total   | 614,655                                  | 558,716                                  | 663,702                                 | 104,986                                       |
| Cass  |  |  |   |   |
| OUTPATIENT TREATMENT SERVICES PREVENTION SERVICES | 82,500                                   | 93,940                                   | 93,940                                  | -   |
| Total   | 82,500                                   | 93,940                                   | 93,940                                  | -   |
| Kalamazoo   |  |  |   |   |
| RESIDENTIAL TREATMENT SERVICES                    | 111,627                                  | 107,781                                  | 107,781                                 | -   |
| OUTPATIENT TREATMENT SERVICES                     | 527,549                                  | 543,353                                  | 543,353                                 | -   |
| PREVENTION SERVICES                               | 56,000                                   | 56,000                                   | 56,000                                  | -   |
| Total   | 695,176                                  | 707,134                                  | 707,134                                 | -   |
| St Joseph   |  |  |   |   |
| RESIDENTIAL TREATMENT SERVICES                    | 21,000                                   | 27,325                                   | 27,325                                  | -   |
| OUTPATIENT TREATMENT SERVICES PREVENTION SERVICES | 62,040                                   | 62,040                                   | 72,940                                  | 10,900  |
| Total   | 83,040                                   | 89,365                                   | 100,265                                 | 10,900  |
|   |  |  |   |   |
| Van Buren OUTPATIENT TREATMENT SERVICES           | 145,000                                  | 151,746                                  | 151,746                                 | -   |
| PREVENTION SERVICES Total                         | 145,000                                  | 151,746                                  | 151,746                                 | <del>-</del><br>-                             |
|   | 110,000                                  | 101,710                                  | 101,710                                 |   |
| All Counties                                      |  |  |   |   |
| RESIDENTIAL TREATMENT SERVICES                    | 132,627                                  | 135,106                                  | 135,106                                 | -   |
| OUTPATIENT TREATMENT SERVICES                     | 1,819,548                                | 1,772,378                                | 1,888,264                               | 115,886                                       |
| PREVENTION SERVICES                               | 252,795                                  | 196,097                                  | 196,097                                 | -   |
|   | 2,204,970                                | 2,103,581                                | 2,219,467                               | 115,886                                       |

## SOUTHWEST MICHIGAN BEHAVIORAL HEALTH KALAMAZOO COUNTY ALCOHOL TAX PLAN - FY23

|   | Approved                     | Approved                     | Approved                     | Approved                    | Amended                     | Inc/(Dec)                        |
|---|------------------------------|------------------------------|------------------------------|-----------------------------|-----------------------------|----------------------------------|
|   | Budget<br>FY 21<br>Oct - Sep | Budget<br>FY 22<br>Oct - Sep | Budget<br>FY 22<br>Oct - Sep | Budget<br>FY23<br>Oct - Sep | Budget<br>FY23<br>Oct - Sep | over approved<br>FY 23<br>Budget |
| Revenue:                                    | •                            | •                            | •                            | •                           | •                           | Ü                                |
| Prior Year(s) Carryover                     | 1,833,387                    | 1,870,181                    | 1,870,181                    | 1,929,396                   | 1,929,396                   | -                                |
| PA2 Revenue                                 | 660,729                      | 677,841                      | 677,841                      | 665,057                     | 665,057                     | -                                |
| Total Revenue                               | 2,494,115                    | 2,548,021                    | 2,548,021                    | 2,594,453                   | 2,594,453                   | -                                |
| Expenses:<br>RESIDENTIAL TREATMENT SERVICES |                              |                              |                              |                             |                             |                                  |
| CHC - New Beginnings                        | 77,627                       | 77,627                       | 77,627                       | 47,627                      | 47,627                      | _                                |
| CHC - Bethany House                         | 27,200                       |                              | 77,027                       | 26,154                      | 26,154                      | _                                |
| CHC - Healing House                         | 19,476                       | _                            | _                            | 20,151                      | -                           | _                                |
| ISK - Oakland Drive Shelter                 | 34,000                       | 34,000                       | 34,000                       | 34,000                      | 34,000                      | -                                |
| OUTPATIENT TREATMENT SERVICES               |                              |                              |                              |                             |                             |                                  |
| 8th District Sobriety Court                 | 26,500                       | 26,400                       | 26,400                       | 29,590                      | 27,390                      | (2,200)                          |
| 8th District Young Adult Diversion Court    | 5,000                        | -                            | -                            | -                           | -                           | (2,200)                          |
| 8th District Probation Court                | 8,500                        | 12,100                       | 12,100                       | 10,890                      | 13,090                      | 2,200                            |
| 8th District Mental Health Recovery Cou     | -                            | -                            | -                            | 7,700                       | 7,700                       | -                                |
| 9th Circuit Drug Court                      | 60,000                       | 60,000                       | 60,000                       | 60,000                      | 60,000                      | _                                |
| CHC - Adolescent Services                   | 19,619                       | 21,876                       | 21,876                       | 21,876                      | 21,876                      | -                                |
| Interact - IDDT                             | 26,600                       | -                            | -                            | -                           | -                           | -                                |
| KCHCS Healthy Babies                        | 87,000                       | 87,000                       | 87,000                       | 87,000                      | 87,000                      | -                                |
| ISK - EMH                                   | 56,400                       | 56,400                       | 56,400                       | 56,400                      | 56,400                      | -                                |
| ISK - FUSE                                  | 25,000                       | 25,000                       | 25,000                       | 25,000                      | 25,000                      | -                                |
| ISK - MH Court                              | 65,000                       | 65,000                       | 65,000                       | 65,000                      | 65,000                      | -                                |
| ISK - IDDT Transporation                    | -                            | -                            | 10,000                       | 13,750                      | 13,750                      | -                                |
| KPEP Social Detox                           | 20,000                       | -                            | -                            | -                           | -                           | -                                |
| MRS   | 17,250                       | 17,250                       | 17,250                       | 17,250                      | 17,250                      | -                                |
| Recovery Institute - Recovery Coach         | 60,623                       | 60,623                       | 60,623                       | 60,623                      | 60,623                      | -                                |
| WMU - Jail Groups                           | -                            | 78,900                       | 78,900                       | 80,651                      | 80,651                      | -                                |
| WMU - BHS SBIRT                             | 51,747                       | -                            | -                            | -                           | -                           | -                                |
| WMU - BHS Text Messaging                    | 6,000                        | 7,000                        | 7,000                        | 7,623                       | 7,623                       | -                                |
| PREVENTION SERVICES                         |                              |                              |                              | -                           | -                           | -                                |
| Gryphon Gatekeeper - Suicide Preventior     | 20,000                       | 20,000                       | 20,000                       | 20,000                      | 20,000                      | -                                |
| Gryphon Helpline/Crisis Response            | 36,000                       | 36,000                       | 36,000                       | 36,000                      | 36,000                      | -                                |
| Prevention Works - ATOD                     | 120,000                      | -                            | -                            | -                           | -                           | -                                |
| Prevention Works - Task Force               | 80,000                       | 50,000                       | 50,000                       | -                           | -                           | -                                |
| Total Expenses                              | 949,542                      | 735,176                      | 745,176                      | 707,134                     | 707,134                     | -                                |
| Total Carryover                             | 1,544,574                    | 1,812,845                    | 1,802,845                    | 1,887,318                   | 1,887,318                   | -                                |

# Southwest Michigan BEHAVIORAL HEALTH

# Substance Use Disorder Oversight Policy Board (SUDOPB) Meeting Minutes

July 17, 2023 4:00 – 5:30 pm Draft: 7/18/23

**Members Present:** Randall Hazelbaker (Branch County); Richard Godfrey (Van Buren County); Michael Majerek (Berrien County); Jared Hoffmaster (St. Joseph County); Diane Thompson (Calhoun County); Mark Doster (Barry County); Melissa Fett (Kalamazoo County); RJ Lee (Cass County); Paul Schincariol (Van Buren County); Michael Majerek (Berrien County)

**Members Absent:** Joanna McAfee (Kalamazoo County); Rochelle Hatcher (Calhoun County); Rayonte Bell (Berrien County)

# **Staff and Guests Present:**

Brad Casemore, CEO, SWMBH; Joel Smith, Substance Use Treatment and Prevention Director, SWMBH; Michelle Jacobs, Senior Operations Specialist and Rights Advisor, SWMBH; Garyl Guidry, Chief Financial Officer, SWMBH; Anastasia Miliadi, SUD Treatment Specialist, SWMBH; Cathy Hart, Clinical Grants Specialist, SWMBH; Tiffany Jackson, Financial Analyst, SWMBH; Beth Guisinger, Director of Utilization Management, SWMBH; Achiles Malta, Emily Flory, Strategic Initiatives Project Manager, SWMBH; Mila Todd, Chief Compliance Officer, SWMBH; Alex Wideman, Intern, SWMBH; Geoff Sherman, IT Systems Analyst

# **Welcome and Introductions**

Randall Hazelbaker called the meeting to order at 4:00 pm. Introductions were made.

## **Public Comment**

None

# **Agenda Review and Adoption**

Motion Jared Hoffmaster moved to approve the agenda with a revision of

covering 7 on the agenda before 6.

Second RJ Lee

**Motion Carried** 

# Financial Interest Disclosure (FID) Handling

None

# **Consent Agenda**

Motion Diane Thompson moved to approve the 5/15/23 meeting minutes as

presented.

Second RJ Lee

**Motion Carried** 

# **Board Actions**

# St. Joseph County Budget Amendments

Joel Smith and Garyl Guidry presented the St. Joseph County Budget Amendment request as documented in the packet. Discussion followed.

Motion Jared Hoffmaster moved to approve the St. Joseph County Budget

Amendment as presented.

Second Diane Thompson

**Motion Carried** 

# **Board Education**

## Fiscal Year 2022 YTD Financials

Garyl Guidry reported as documented, highlighting numbers for Medicaid, Healthy Michigan, MI Child, Block Grant, and PA2. Discussion followed.

# PA2 Utilization Fiscal Year 2022 YTD

Garyl Guidry reported as documented.

# 2024 Budget Update

Garyl Guidry and Joel Smith reported as documented, covering each county's projected 2024 Budget. Discussion followed.

# **Synar Survey Report**

Achiles Malta reported as documented. Discussion followed.

# **2023 SUDOPB Attendance**

Michelle Jacobs reported as documented.

# **Communication and Counsel**

# **Legislative and Policy Updates**

Brad Casemore gave the following updates:

- Introduced Alex Wideman, SWMBH Intern and noted he will be presenting a paper on Marijuana Tax in the State of Michigan at the September SUDOP Board meeting.
- Brief update on the Opioid Advisory Commission and the Opioid Task Force to which he is now appointed by Governor Whitmer.
- Local Government Learning Community Opioid Settlement Listening sessions by the Michigan Townships Association are happening the 2<sup>nd</sup> Friday of each month. Please see the registration link in you packet if interested.

# **Intergovernmental Contract Status**

Michelle Jacobs stated that Van Buren County has signed and returned their Intergovernmental Contract to SWMBH. Brad Casemore reminder members that he is available to answer any questions and/or attend local Board of Commissioners meetings to assist in understanding and completing the contract.

# **September 18th SUDOPB Meeting**

Brad Casemore and Joel Smith reminded members of the September 18<sup>th</sup> meeting where the Fiscal Year 2024 Budget will be presented for approval and the importance of a quorum. This meeting is also where providers and persons served share how SWMBH has impacted their lives.

# **Public Comment**

None

# Adjourn

Motion Jared Hoffmaster moved to adjourn the meeting.

Second Paul Schincariol

**Motion Carried** 

Meeting adjourned at 4:52pm



| -  | Southwest Michigan                         |                               | -                             |                               |                      |   |                                |                                |                        |
|----|--|-------------------------------|-------------------------------|-------------------------------|----------------------|---|--------------------------------|--------------------------------|------------------------|
|    | A  | D                             | E                             | F                             | G                    | Н                                       | 1                              | J                              | K                      |
| 1  |  | Subst                         |                               |                               |                      | alysis Fiscal Year                      | 2023                           |                                |                        |
| 2  | For the Fiscal YTD Period Ended 7/31/2023  |                               |                               |                               |                      |   |                                |                                |                        |
| 4  |  |                               | MEDICAID                      |                               |                      |   |                                | althy MI                       |                        |
| 5  |  | Budgeted                      | Actual                        | YTD                           | Fav                  | Budgeted                                | Actual                         | YTD                            | Fav                    |
| 6  |  | YTD Revenue                   | YTD Revenue                   | Expense                       | (Unfav)              | YTD Revenue                             | YTD Revenue                    | Expense                        | (Unfav)                |
|    | Barry                                      | 168,935                       | 202,803                       | 51,647                        | 151,156              | 420,285                                 | 459,806                        | 102,869                        | 356,937                |
|    | Berrien                                    | 644,086                       | 759,397                       | 623,617                       | 135,780              | 1,662,498                               | 1,819,982                      | 1,341,988                      | 477,994                |
|    | Branch                                     | 179,562                       | 213,241                       | 101,816                       | 111,425              | 392,282                                 | 426,246                        | 250,146                        | 176,100                |
| 10 | Calhoun                                    | 700,012                       | 842,612                       | 763,017                       | 79,594               | 1,582,056                               | 1,711,626                      | 1,017,208                      | 694,418                |
| 11 | Cass                                       | 198,400                       | 235,325                       | 131,460                       | 103,865              | 494,151                                 | 554,680                        | 93,197                         | 461,483                |
| 12 | Kazoo                                      | 897,373                       | 1,073,574                     | 129,325                       | 944,249              | 2,484,464                               | 2,695,971                      | 336,239                        | 2,359,732              |
|    | St. Joe<br>Van Buren                       | 253,108                       | 303,496                       | 9,197                         | 294,299              | 658,794                                 | 708,828                        | 41,690                         | 667,139                |
|    | van Buren<br>DRM                           | 333,030                       | 391,164                       | 71,401                        | 319,763<br>(655,443) | 795,857                                 | 866,036                        | 159,374                        | 706,662                |
|    | Grand Total                                | 2,610,660<br><b>5,985,166</b> | 3,111,288<br><b>7,132,899</b> | 3,766,732<br><b>5,648,212</b> | 1,484,688            | 6,012,248<br><b>14,502,637</b>          | 6,545,314<br><b>15,788,490</b> | 6,949,775<br><b>10,292,486</b> | (404,460)<br>5,496,004 |
| 19 | Granu 10tai<br>[                           | 3,703,100                     | BLOCK GRANT                   | 5,046,414                     | 1,404,088            | 14,302,637                              |                                | ANT BY COUNTY                  | 3,490,004              |
|    | EGRAMS                                     | Budgeted                      | Actual                        | YTD                           | Fav                  | Budgeted                                | Actual                         | YTD                            | Fav                    |
| 21 | SUD Block Grant                            | YTD Revenue                   | YTD Revenue                   | Expense                       | (Unfav)              | YTD Revenue                             | YTD Revenue                    | Expense                        | (Unfav)                |
| 22 | Community Grant                            | 2,861,337                     | 2,453,599                     | 2,453,599                     | 0                    | Barry                                   | 194,139                        | 194,139                        | 0                      |
| 23 | WSS  | 208,333                       | 113,014                       | 113,014                       | 0                    | Berrien                                 | 343,150                        | 343,150                        | 0                      |
| 24 | Prevention                                 | 1,003,779                     | 1,029,105                     | 1,029,105                     | 0                    | Branch                                  | 89,890                         | 89,890                         | 0                      |
|    | Admin/Access                               | 66,667                        | 80,000                        | 80,000                        | 0                    | Calhoun                                 | 283,583                        | 283,583                        | 0                      |
| 26 | State Disability Assistance                | 106,849                       | 115,425                       | 115,425                       | 0                    | Cass                                    | 451,479                        | 451,479                        | 0                      |
| 27 | Gambling Prevention*                       | 157,237                       | 17,430                        | 17,430                        | 0                    | Kazoo                                   | 449,528                        | 449,528                        | 0                      |
| 28 | State's Opioid Response 3                  | 2,716,667                     | 1,085,866                     | 1,085,866                     | 0                    | St. Joe                                 | 89,984                         | 89,984                         | 0                      |
| 29 | Partnership for Advancing Coalition        | 79,167                        | 49,603                        | 49,603                        | 0                    | Van Buren                               | 183,975                        | 183,975                        | 0                      |
| 30 | Substance Use Disorder - Tobacco 2         | 3,333                         | 0                             | 0                             | 0                    | DRM                                     | 1,439,095                      | 1,439,095                      | 0                      |
| 31 | COVID Community Grant Treatment            | 1,383,146                     | 624,196                       | 624,196                       | 0                    | Admin/Access                            | 263,465                        | 263,465                        | 0                      |
| 32 | COVID Prevention                           | 1,023,306                     | 682,760                       | 682,760                       | 0                    |   |                                |                                |                        |
| 33 | COVID SUD Admin                            | 108,333                       | 112,570                       | 112,570                       | 0                    |   |                                |                                |                        |
| 34 | ARPA Treatment                             | 300,000                       | 111,955                       | 111,955                       | 0                    |   |                                |                                |                        |
|    | ARPA Prevention                            | 140,883                       | 106,881                       | 106,881                       | 0                    |   |                                |                                |                        |
| 36 | Mental Health Block Grant                  |                               |                               |                               |                      |   |                                |                                |                        |
|    | Transitional Navigators                    | 166,667                       | 139,189                       | 139,189                       | 0                    |   |                                |                                |                        |
|    | Clubhouse Engagement                       | 20,833                        | 9,653                         | 9,653                         | 0                    | Legend                                  |                                |                                |                        |
| 39 | Veterans Navigator                         | 91,667                        | 84,697                        | 84,697                        | 0                    | DRM - Detox, Residential, and Methadone |                                |                                |                        |
| 40 | Behavioral Health Disparities              | 208,333                       | 44,245                        | 44,245                        | 0                    | WSS - Women's Specialty                 | y Services                     |                                |                        |
|    | MHBG Childrens Covid-19                    | 375,000                       | 177,024                       | 177,024                       | 0                    |   |                                |                                |                        |
| 42 | SMI Adult Covid-19                         | 354,167                       | 137,230                       | 137,230                       | 0                    |   |                                |                                |                        |
| 44 | CCBHC Non-Medicaid Operations Admin/Access | 156,060<br>0                  | 187,272<br>0                  | 187,272<br>21,976             | 0<br>(21,976)        |   |                                |                                |                        |
|    | Grand Total                                | 11,531,763                    | 7,361,712                     | 7,383,688                     | (21,976)<br>(21,976) |   | 3,788,288                      | 3,788,288                      | 0                      |
| 52 | uranu rotai                                | 11,331,703                    | PA2                           | 7,303,000                     | (21,970)             |   |                                | rryforward                     | U                      |
| 53 | ŀ  | Budgeted                      | Actual                        | YTD                           | Fav                  |   | Prior Year                     | Current                        | Projected              |
| 54 |  | YTD Revenue                   | YTD Revenue                   | Expense                       | (Unfav)              |   | Balance                        | Utilization                    | Year End Balance       |
|    | Barry                                      | 62,889                        | 62,889                        | 0                             | 62,889               | Barry                                   | 631,178                        | 62,889                         | 694,067                |
|    | Berrien                                    | 306,743                       | 306,743                       | 259,557                       | 47,186               | Berrien                                 | 617,996                        | 47,186                         | 665,182                |
|    | Branch                                     | 54,152                        | 54,152                        | 12,094                        | 42,058               | Branch                                  | 471,324                        | 42,058                         | 513,382                |
| 58 | Calhoun                                    | 280,059                       | 280,059                       | 398,613                       | (118,554)            | Calhoun                                 | 430,067                        | (118,554)                      | 311,512                |
| 59 | Cass                                       | 62,754                        | 62,754                        | 12,769                        | 49,985               | Cass                                    | 490,131                        | 49,985                         | 540,116                |
|    | Kazoo                                      | 554,214                       | 556,849                       | 469,807                       | 87,042               | Kazoo                                   | 1,911,350                      | 87,042                         | 1,998,392              |
|    | St. Joe                                    | 88,825                        | 88,825                        | 69,214                        | 19,611               | St. Joe                                 | 328,667                        | 19,611                         | 348,278                |
| 62 | Van Buren                                  | 127,637                       | 127,637                       | 35,577                        | 92,060               | Van Buren                               | 379,308                        | 92,060                         | 471,368                |
| 63 | Grand Total                                | 1,537,273                     | 1,539,908                     | 1,257,631                     | 282,277              |   | 5,260,019                      | 282,277                        | 5,542,296              |



# Public Act 2 (PA2) Utilization Report Fiscal Year 2023

|  | FY23 Approved | <b>Utilization FY 23</b> | PA2       | YTD         |
|--|---------------|--------------------------|-----------|-------------|
| Program  | Budget        | Oct-July                 | Remaining | Utilization |
| Barry  | 61,260        | -                        | 61,260    | 0%          |
| BCCMHA - Outpatient Services                           | 61,260        | -                        | 61,260    | 0%          |
| Berrien  | 423,420       | 265,557                  | 157,863   | 63%         |
| Abundant Life - Healthy Start                          | 73,450        | 68,513                   | 4,937     | 93%         |
| Berrien County - Drug Treatment Court                  | 15,000        | -                        | 15,000    | 0%          |
| Berrien County - Trial courts                          | 52,757        | 38,219                   | 14,538    | 72%         |
| Berrien MHA - Riverwood Jail Based Assessment          | 18,058        | 318                      | 17,739    | 2%          |
| CHC - Jail Group                                       | 36,421        | 10,197                   | 26,224    | 28%         |
| CHC - Niles Family & Friends                           | 6,545         | -                        | 6,545     | 0%          |
| CHC - Wellness Grp                                     | 11,220        | 679                      | 10,542    | 6%          |
| CHC - Women's Recovery House                           | 30,000        | 30,000                   | -         | 100%        |
| Sacred Heart - Juvenile and Detention Ctr              | 79,969        | 42,630                   | 37,339    | 53%         |
| Berrien County Health Department - Prevention Services | 100,000       | 75,001                   | 24,999    | 75%         |
| Branch   | 18,000        | 12,094                   | 5,906     | 67%         |
| Pines BHS - Outpatient Treatment                       | 18,000        | 12,094                   | 5,906     | 67%         |
| Calhoun  | 663,702       | 422,360                  | 241,342   | 64%         |
| Calhoun County 10th Dist Drug Sobriety Court           | 182,016       | 123,834                  | 58,181    | 68%         |
| Calhoun County 10th Dist Veteran's Court               | 6,975         | 5,587                    | 1,388     | 80%         |
| Calhoun County 37th Circuit Drug Treatment Court       | 327,519       | 184,237                  | 143,282   | 56%         |
| Haven of Rest  | 37,095        | 34,004                   | 3,091     | 92%         |
| Michigan Rehabilitation Services - Calhoun             | 25,000        | 20,833                   | 4,167     | 83%         |
| Substance Abuse Council                                | 29,310        | 29,232                   | 78        | 100%        |
| Substance Abuse Prevention Services                    | 10,788        | 7,881                    | 2,906     | 73%         |
| Summit Pointe - SMART Recovery - Jail                  | 20,000        | -                        | 20,000    | 0%          |
| Calhoun County Youth Center                            | 25,000        | 16,752                   | 8,248     | 67%         |
| Cass   | 93,940        | 16,435                   | 77,505    | 17%         |
| Woodlands - Meth Treatment and Drug Court Outpatient S | 82,500        | 11,815                   | 70,685    | 14%         |
| Family Education Group                                 | 11,440        | 4,620                    | 6,820     | 40%         |
| Kalamazoo  | 707,134       | 471,140                  | 235,994   | 67%         |
| 8th District Probation Court                           | 10,890        | 8,599                    | 2,291     | 79%         |
| 8th District Sobriety Court                            | 29,590        | 7,574                    | 22,016    | 26%         |
| 8th District Mental Health Recovery Court              | 7,700         | 2,954                    | 4,746     | 38%         |
| 9th Circuit Drug Court                                 | 60,000        | 56,596                   | 3,404     | 94%         |
| CHC - Adolescent Services                              | 21,876        | 17,392                   | 4,484     | 80%         |
| CHC - Bethany House                                    | 26,154        | 26,154                   | -         | 100%        |
| CHC - New Beginnings                                   | 47,627        | 37,512                   | 10,115    | 79%         |
| Gryphon Gatekeeper - Suicide Prevention                | 20,000        | 15,300                   | 4,700     | 77%         |
| Gryphon Helpline/Crisis Response                       | 36,000        | 27,000                   | 9,000     | 75%         |
| KCHCS Healthy Babies                                   | 87,000        | 59,397                   | 27,603    | 68%         |
| ISK - EMH  | 56,400        | 47,000                   | 9,400     | 83%         |
| ISK - FUSE   | 25,000        | 18,750                   | 6,250     | 75%         |
| ISK - IDDT Transportation                              | 13,750        | 1,540                    | 12,210    | 11%         |

| ISK - Mental Health Court                    | 65,000    | 54,167    | 10,833  | 83% |
|--|-----------|-----------|---------|-----|
| ISK - Oakland Drive Shelter                  | 34,000    | 28,333    | 5,667   | 83% |
| Michigan Rehabilitation Services - Kalamazoo | 17,250    | 14,375    | 2,875   | 83% |
| Recovery Institute - Recovery Coach          | 60,623    | 42,278    | 18,345  | 70% |
| WMU - BHS Text Messaging                     | 7,623     | 6,219     | 1,404   | 82% |
| WMU - Jail Groups                            | 80,651    | -         | 80,651  | 0%  |
| St. Joseph                                   | 100,265   | 70,549    | 29,716  | 70% |
| 3B District - Sobriety Courts                | 3,200     | 2,200     | 1,000   | 69% |
| 3B District - Drug/Alcohol Testing           | 26,540    | 23,698    | 2,842   | 89% |
| CHC - Hope House                             | 27,325    | 15,891    | 11,434  | 58% |
| CMH - Court Ordered Drug Testing             | 43,200    | 28,760    | 14,441  | 67% |
| Van Buren                                    | 151,746   | 73,902    | 77,844  | 49% |
| Van Buren CMHA                               | 106,746   | 38,325    | 68,421  | 36% |
| Van Buren County Drug Treatment Court        | 45,000    | 35,577    | 9,423   | 79% |
| Totals                                       | 2,219,467 | 1,332,037 | 887,431 | 60% |

# RECREATIONAL MARIJUANA IN MICHIGAN

A Report on the Statutes, Tax, and Revenue for Region 4

**ALEX WIDEMAN** 

Administrative Intern at SWMBH
MHSA Student at the University of Michigan





# MARIJUANA IN MICHIGAN

Marijuana, also known as cannabis, is a plant that contains psychoactive and medicinal compounds that can affect the human mind and body. In recent years, marijuana has become increasingly legalized for recreational use in many states across the United States, including Michigan.

Michigan voters approved the Michigan Regulation and Taxation of Marihuana Act (Initiated Law 1 of 2018), which legalized the possession, cultivation, and sale of marijuana for adults 21 and older.

The purpose of this report is to examine the statutes, tax revenue, and revenue sharing related to recreational marijuana in Michigan, especially region 4.



Note: This report does not cover medical marijuana, which was legalized in Michigan in 2008 under a separate law. Medical marijuana is not included because it generates an insignificant amount of tax revenue for counties and municipalities in comparison to recreational marijuana. Also note that throughout this report, marijuana is spelled with either a 'j' or 'h' as the relevant statutes and government websites are not consistent in their spelling of marijuana.



# LEGALIZATION DEBATE

**Anti-Legalization Arguments** 

Legalizing marijuana will:

- Increase traffic accidents
- Increase societal costs
- Increase health problems
- Increase youth exposure
- Proliferate marijuana establishments in communities
- Create a black market for homegrown marijuana [5]



# **Pro-Legalization Arguments**

Legalizing marijuana will:

- Reduce the number of arrests and incarcerations for minor offenses
- Save police resources
- Generate tax revenue
- Ensure quality and safety standards for consumers [5]



# LEGALIZING CANNABIS

- The Michigan Regulation and Taxation of Marihuana Act was created by Proposal 1, a ballot measure that voters approved in November 2018 to legalize recreational cannabis in Michigan.
  - Proposal 1 passed with 56% of the vote, making Michigan the tenth state in the U.S. and the first state in the Midwest to legalize recreational cannabis.[3]
- The Coalition to Regulate Marijuana Like Alcohol (CRMLA), a group that gathered 365,000 signatures to put the measure on the ballot, led the initiative and campaign for legalization.[1]
  - Healthy and Productive Michigan, along with Smart Approaches to Marijuana and the Committee to Keep Pot Out of Neighborhoods and Schools, opposed the initiative.[2]

# **Summary of Proposal 1:**

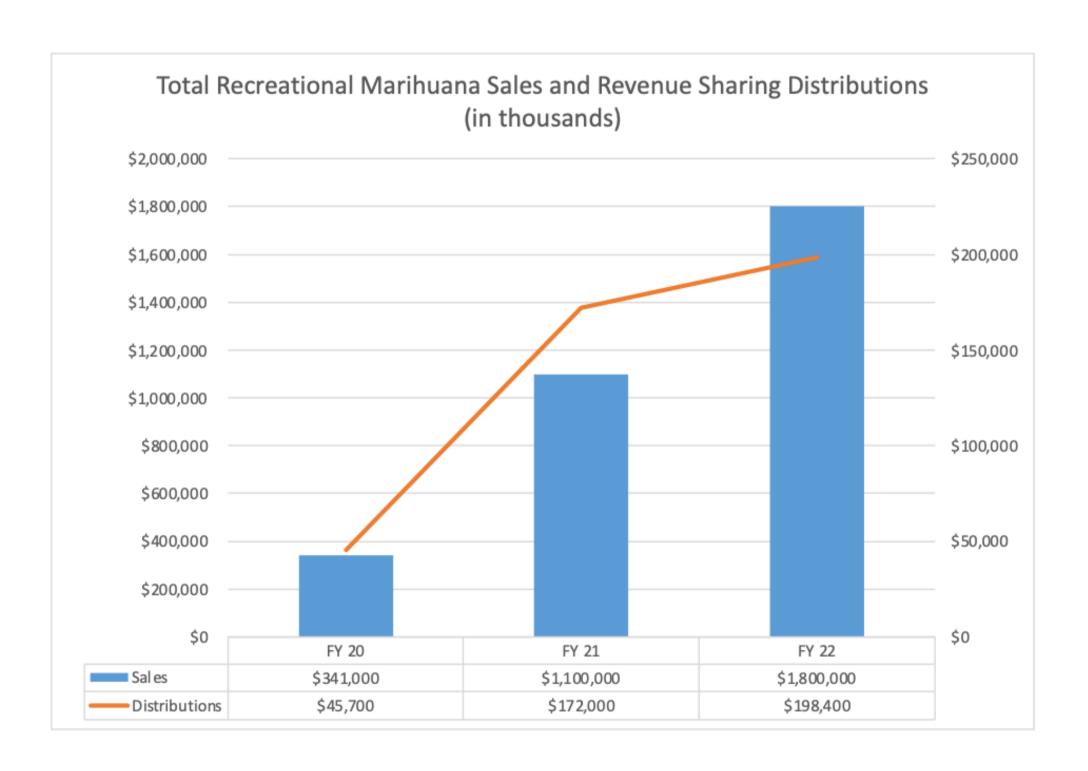
- Allow adults 21 and older to possess 2.5 ounces of marijuana and grow up to 12 plants
- Prohibit motor vehicle operation under the influence of marijuana
- Allow employers to prohibit employees from working under the influence of marijuana
- Commercial marijuana rules to be established by the Department of Licensing and Regulatory Affairs
- Allow production of industrial hemp
- Impose 10% excise tax on retail sales
- Create marijuana establishment licensing categories
- Allow municipalities to prohibit marijuana establishments
- Allow municipalities to charge marijuana establishment fees and require municipal licenses

[4]



# STATEWIDE TRENDS

- Recreational marijuana sales in Michigan have grown from \$341 million in FY 2020 to \$1.8 billion in FY 2022.
- Revenue sharing distributions from recreational marijuana have grown from \$45.7 million in FY 2020 to \$198.4 million in FY 2022.
  - Of these distributions, \$10 million was distributed to Michigan counties and municipalities in FY 2020, and this figure rose to \$59.5 million in FY 2022.[6][7][8]
- Region 4 counties and municipalities have received \$22,774,639 in total marijuana tax revenue sharing distributions from FY 2020 to FY 2022.[11][12][13]





# MARIJUANA ESTABLISHMENT LICENSURE

- The Cannabis Regulatory Agency (CRA) licenses and regulates recreational marijuana in Michigan under the Michigan Regulation and Taxation of Marihuana Act (MRTMA).
  - Municipalities can also ban or limit marijuana establishments and approve or deny applications.
  - Licenses are valid for one year and can be renewed annually.[9]
- There are various licenses available with different criteria, fees, and requirements.

  Applicants must pass a background check and disclose information to the CRA such as financial interests, criminal history, and legal history.[10]

The table to the right shows the number of licenses contained in each region 4 county, and the amount distributed per license from revenue sharing[11][12][13]:

|                | FY 22    | FY 21    | FY 20    |
|----------------|----------|----------|----------|
|                | Licenses | Licenses | Licenses |
| Barry          | 1        | 1        | 1        |
| Berrien        | 15       | 9        | 5        |
| Branch         | 10       | 8        | 1        |
| Calhoun        | 26       | 21       | 13       |
| Cass           | 6        | 4        | -        |
| Kalamazoo      | 30       | 19       | 12       |
| St Joseph      | 17       | 3        | -        |
| Van Buren      | 13       | 10       | 5        |
| Total          | 118      | 75       | 37       |
| \$ per License | \$51,841 | \$56,453 | \$28,001 |

Government Agency

Cannabis Regulatory Agency (CRA)

**Licenses Available** 

Grower, retailer, safety compliance facility, secure transporter, processor, microbusiness

**Criteria, Fees, & Requirements** 

Varies by license

**Universal Requirements** 

Background check, and disclosure of financial interests, criminal history, and legal history

License Validity

One year with renewal annually



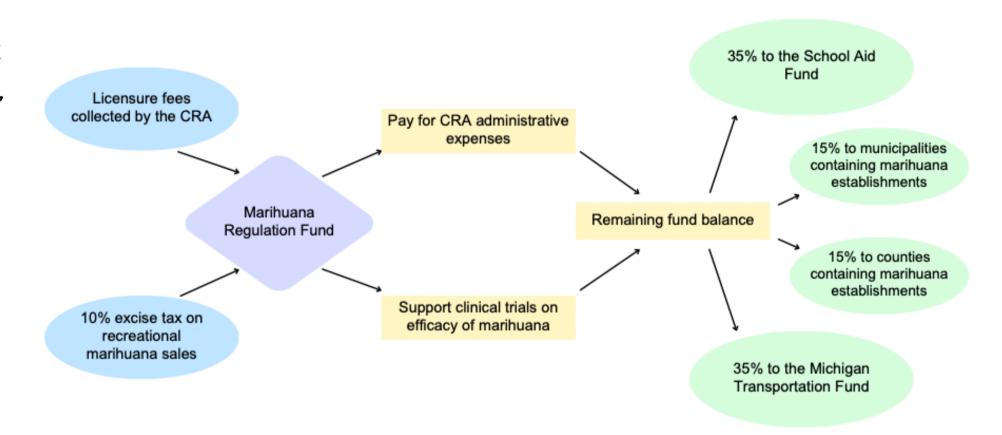
# MARIHUANA REGULATION FUND

The MRTMA created the Marihuana Regulation Fund (MRF), which is funded by licensure fees and a 10% excise tax on recreational marijuana sales. The excise tax is administered by the Michigan Department of Treasury, while the MRF is otherwise administered by the CRA.[9]

Funds are first used to cover the costs of implementing, administering, and enforcing the MRTMA. Next, funds are used to support clinical trials on marijuana treatment for veterans by providing \$40 million total to the Food and Drug Administration.

The remaining fund balance is then allocated as follows:

- 15% to municipalities containing marijuana establishments
- 15% to counties containing marijuana establishments
- 35% to the School Aid Fund
- 35% to the Michigan Transportation Fund



Note: The distributions to municipalities and counties are based on the number of marijuana establishment licenses contained, not marijuana revenue generated.

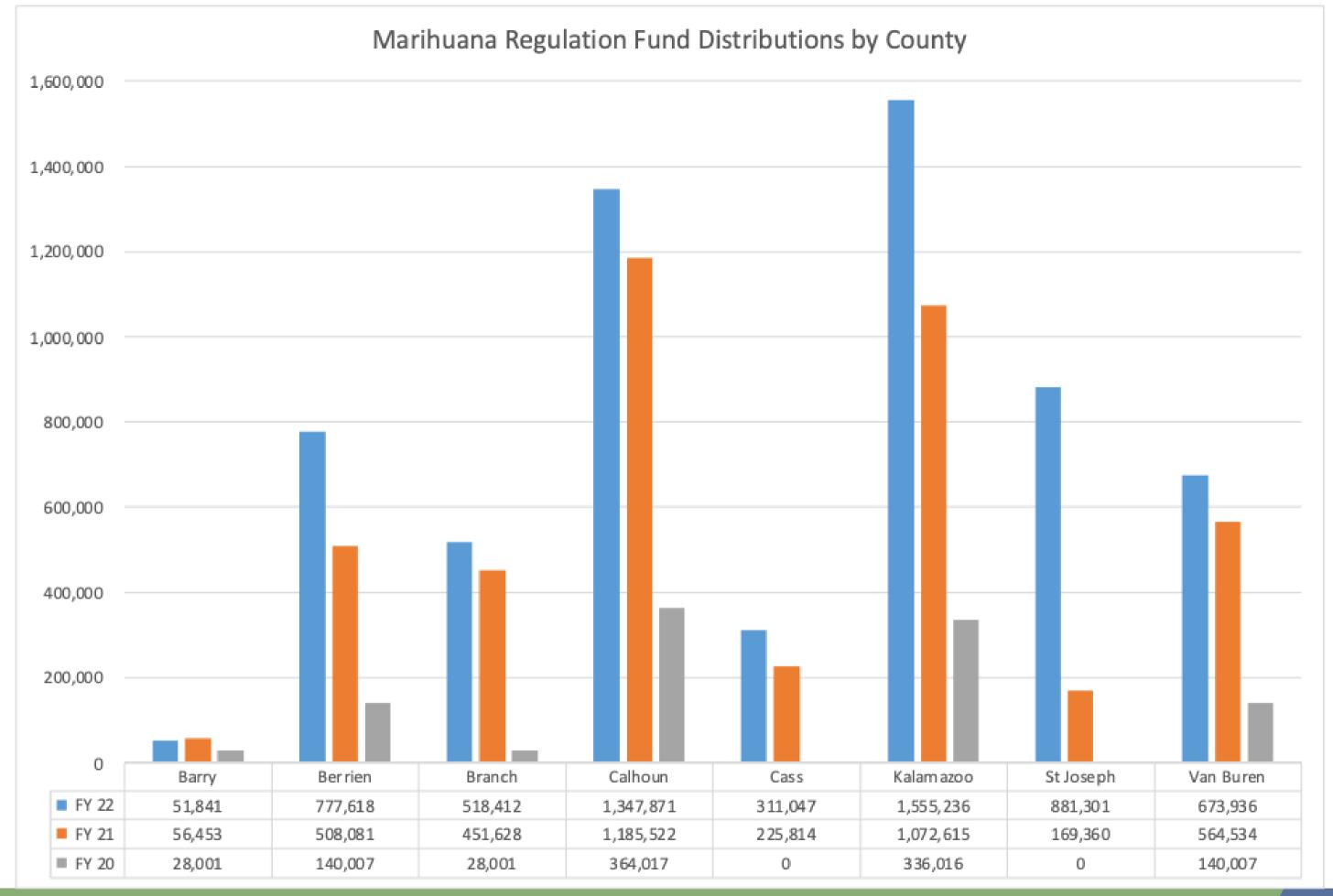


# REGION 4: DISTRIBUTIONS BY COUNTY

- MRF distributions have increased significantly for the majority of counties in region 4 due to:
  - Increase in number of licenses issued
  - Growth in recreational marijuana sales

|           | FY 22 County  | FY 22 Municipality | FY 22 Total   |  |
|-----------|---------------|--------------------|---------------|--|
|           | Distributions | Distributions      | Distributions |  |
| Barry     | 51,841        | 51,841             | 103,682       |  |
| Berrien   | 777,618       | 777,618            | 1,555,236     |  |
| Branch    | 518,412       | 518,412            | 1,036,824     |  |
| Calhoun   | 1,347,871     | 1,347,871          | 2,695,743     |  |
| Cass      | 311,047       | 311,047            | 622,095       |  |
| Kalamazoo | 1,555,236     | 1,555,236          | 3,110,473     |  |
| St Joseph | 881,301       | 881,301            | 1,762,601     |  |
| Van Buren | 673,936       | 673,936            | 1,347,871     |  |
| Total     | \$6,117,263   | \$6,117,263        | \$12,234,526  |  |







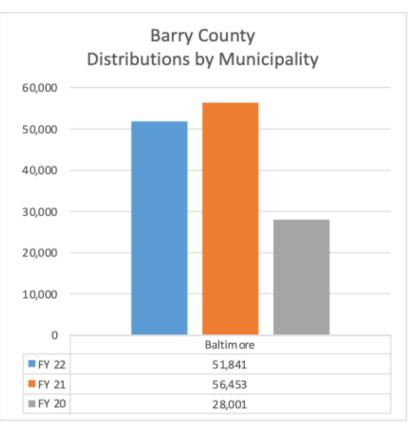
# **REGION 4: DISTRIBUTIONS BY MUNICIPALITY**

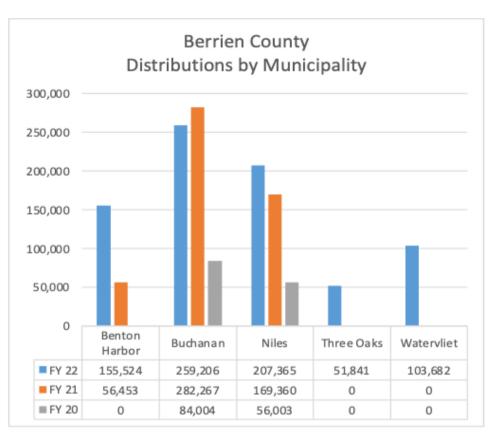
Total MRF distributions received from FY 2020 to FY 2022[11][12][13]:

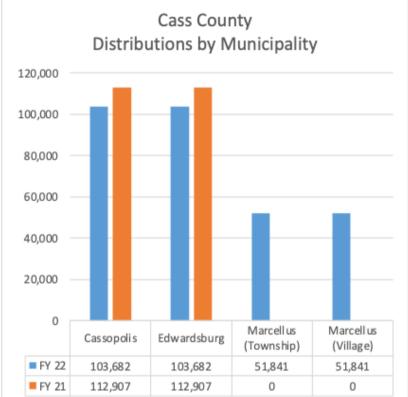
- Barry County and its municipalities: \$272,592
- Berrien County and its municipalities: \$2,851,411
- Branch County and its municipalities: \$1,996,082
- Calhoun County and its municipalities: \$5,794,822
- Cass County and its municipalities: \$1,073,722
- Kalamazoo County and its municipalities: \$5,927,735
- St Joseph County and its municipalities: \$2,101,322
- Van Buren County and its municipalities: \$2,756,953

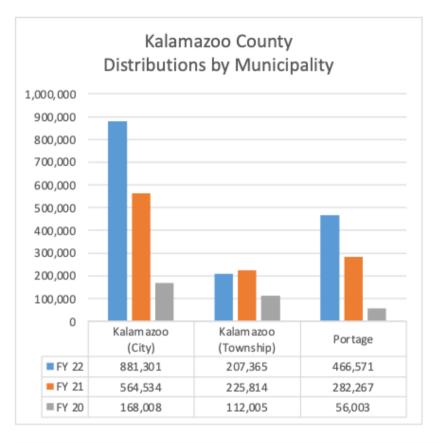


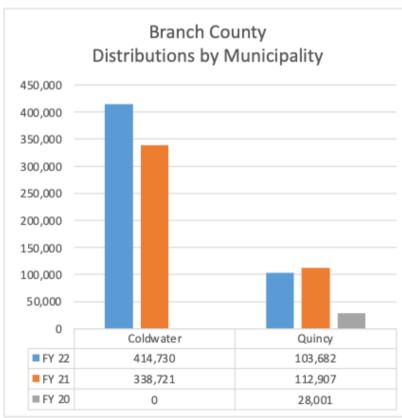


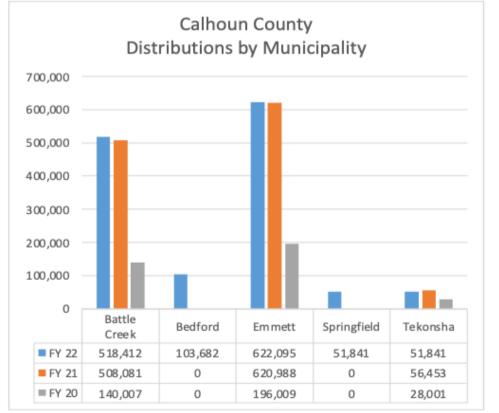


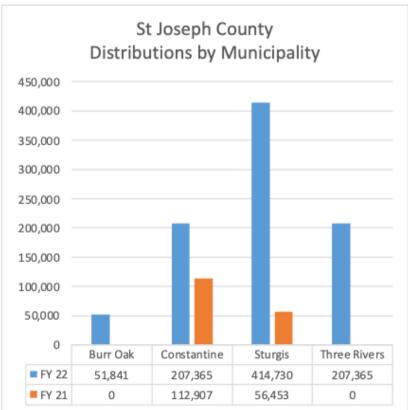


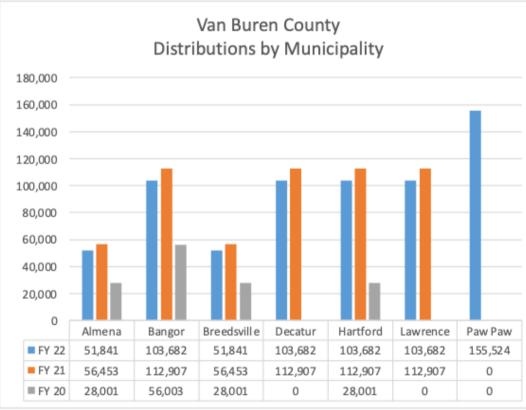














# REFERENCES

- 1. https://www.freep.com/story/news/politics/2017/11/29/organized-opposition-marijuana-legalization/906925001/
- 2. https://www.detroitnews.com/story/news/politics/2018/02/10/michigan-national-marijuana-legalization-opposition/110308742/
- 3. https://www.freep.com/story/news/politics/elections/2018/11/06/marijuana-legal-michigan-results/1835274002/
- 4. https://www.house.mi.gov/hfa/PDF/Alpha/Ballot\_Proposal\_2018-1\_Marijuana\_Initiative.pdf
- 5. https://www.freep.com/story/news/marijuana/2018/11/01/michigan-weed-marijuana-proposal/1774282002/
- 6. https://www.michigan.gov/treasury/news/2023/02/28/adult-use-marijuana-payments-being--distributed-to-michigan-municipalities-and-counties
- 7. https://www.michigan.gov/treasury/about/news/2022/03/24/treasury-adult-use-marijuana-payments-to-be-distributed-to-michigan-municipalities-counties
- 8. https://www.michigan.gov/treasury/about/index-of-press-releases/2021/press-releases-march-2021/treasury-first-adult-use-marijuana-payments-distributed-to-michigan-municipalities-counties
- 9. https://www.legislature.mi.gov/documents/mcl/pdf/mcl-Initiated-Law-1-of-2018.pdf
- 10. https://www.michigan.gov/cra/-/media/Project/Websites/cra/Laws-Rules-Other-Resources/2019-67\_LR\_Marihuana\_Licenses\_694519\_7.pdf? rev=b9493f78b2e44347ab0ec345405c759a&hash=BE79AD9BF88A84CA21D8371CFC1A3C8D
- 11. https://www.michigan.gov/treasury/-/media/Project/Websites/treasury/Uncategorized/2023/Marijuana/FY-2022-Adult-Use-Marijuana-Payments-2-23-23.pdf?rev=a5bc39f6ef584abcb4b987b1b0c8eb0e&hash=873D3E6686ECF24542AE18D937F39437
- 12. https://www.michigan.gov/treasury/-/media/Project/Websites/treasury/Uncategorized/2022/Adult-Use-Marijuana/FY21--MRE-Web-Report-of-Distribution-03-24-22.pdf?rev=886e7b9dab4a4da7ba6c6824cfa99016&hash=1FEF1313C0A8D3B3174BA67796E6106E
- 13. https://www.michigan.gov/treasury/-/media/Project/Websites/treasury/Uncategorized/2021/1/FY20\_\_MRE\_Web\_Report\_02-23-21.pdf?rev=4e9c4ef04dea454e9b35f38376142cae&hash=38811FC2DC37F1035F2768AD6A57E0BE





## STATE OF MICHIGAN

**GRETCHEN WHITMER** GOVERNOR

# DEPARTMENT OF HEALTH AND HUMAN SERVICES LANSING

**ELIZABETH HERTEL** DIRECTOR

August 14, 2023

Mr. Bradley Casemore, Executive Officer Southwest Michigan Behavioral Health 5250 Lovers Lane, Suite 200 Portage, MI 49002

Dear Mr. Casemore,

Thank you for the cooperation extended to the Behavioral and Physical Health and Aging Services Administration staff during the July 31, 2023, State Opioid Response (SOR) virtual site visit.

### PRESENT AT THE SITE VISIT

**Southwest Michigan** Joel Smith, Director of SUD Treatment and Prevention

**Behavioral Health:** Cathy Hart, Grant Coordinator

Tiffany Jackson, Financial Analyst

**Behavioral and Physical** 

**Health and Aging** 

Manager

**Services Administration:** Logan O'Neil, Project Director – SOR 3

Daryn Papenfuse, Project Coordinator – SOR 3

Choua Gonzalez-Medina, State Opioid Coordinator – SOR 3

Angie Smith-Butterwick, Substance Use, Gambling & Epidemiology

Foua Hang, Project Assistant – SOR 3

Danyle Stacks, Opioid Care Liaison – SOR 3

The purpose of the Grant Year One Site Visit was to verify that Southwest Michigan Behavioral Health's State Opioid Response (SOR) grant activities and services for opioid use disorder (OUD) are following federal and state requirements to support prevention, treatment, and recovery activities.

# **SOR REQUIREMENTS**

Prepaid Inpatient Health Plans (PIHP) must utilize funds within programs for individuals with opioid use disorders to fulfill federal and state funding requirements. SOR funds are distributed to increase the availability of prevention, treatment and recovery services designed for individuals with an OUD.

Mr. Bradley Casemore Page 2 August 14, 2023

# SITE VISIT FINDINGS

After careful consideration and review of the requirements and documentation submitted, we have determined that Southwest Michigan Behavioral Health is in substantial compliance with the Substance Abuse and Mental Health Services Administration's Funding Opportunity Announcements and the Michigan Department of Health and Human Services Contract. One correction was indicated to Southwest Michigan Behavioral Health at the time of the site visit. Southwest Michigan Behavioral Health followed up with documentation to satisfy the correction.

Currently, Southwest Michigan Behavioral Health has all the necessary tools in place to manage, maintain and report on the SOR activities and data from their provider network. Their providers will screen individuals to assess their needs and provide or make referrals for interventions as needed for individuals with an OUD.

We greatly appreciate Southwest Michigan Behavioral Health's preparation for the site visit and their commitment to provide our staff with the necessary documentation.

If you have any further questions, please contact Daryn Papenfuse, at PapenfuseD@michigan.gov.

Sincerely,

Belinda Hawks, MPA

Director

Division of Adult Home and Community Based Services

Behat Hand

Behavioral and Physical Health and Aging Services Administration

BH/ds

Enclosure (if applicable)

c: Angie Smith-Butterwick Logan O'Neil Daryn Papenfuse Joel Smith



# **Southwest Michigan Behavioral Health (SWMBH)**

# **2023 Substance Use Disorder Oversight Policy Board (SUDOPB) Attendance**

| Name                         | January | March | May | July | September | November |
|------------------------------|---------|-------|-----|------|-----------|----------|
| Mark Doster (Barry)          |         |       |     |      |           |          |
| Michael Majerek (Berrien)    |         |       |     |      |           |          |
| Rayonte Bell (Berrien)       |         |       |     |      |           |          |
| Randall Hazelbaker (Branch)  |         |       |     |      |           |          |
| Rochelle Hatcher (Calhoun)   |         |       |     |      |           |          |
| Diane Thompson (Calhoun)     |         |       |     |      |           |          |
| RJ Lee (Cass)                |         |       |     |      |           |          |
| Joanna McAfee (Kalamazoo)    |         |       |     |      |           |          |
| Melissa Fett (Kalamazoo)     |         |       |     |      |           |          |
| Jared Hoffmaster (St.Joe)    |         |       |     |      |           |          |
| Paul Schincariol (Van Buren) |         |       |     |      |           |          |
| Richard Godfrey (Van Buren)  |         |       |     |      |           |          |

Green = present Red= absent Black=not a member at that time as of 7/17/23